Nelson St Philip's C of E Primary School

We love to learn. We learn to love. We love and learn together



Class Barley

Remote education

Monday 8th February 2021

Daily Lesson Timetable	Time (approximately)			
Phonics	20 minutes			
English	45 minutes			
Fluent in 5	10 minutes			
Maths	45 minutes			
Daily PE challenge	10 minutes			
RE	45 minutes			
Reading time	20 minutes			


Phonics groups

Please begin each phonics session with the speed sound video warm up below. Click to view.

Speed sounds Set 2



Speed sounds Set 3



It is important to remember that all children will secure sounds at different paces, therefore, if there is a particular sound you wish to recap and secure, then please do so. There will also be activities for consolidation of previous sounds as children have to recognise sounds and words as well as learn how to spell them using the correct graphemes. If you feel that your child is progressing well, then try the next group up for a challenge. If you feel that the lesson was too difficult, then you can always try the group below.

Thank you,

Miss Peel

Miss Peel's Group (Phase 6) Begin with the speed sound Set 3 video

Weekly focus: Spelling patterns (le)

The most common spelling for the /l/ sound at the end of words is le. Write the words below and then complete the next activities.







Spot the errors (there are 4 to find)

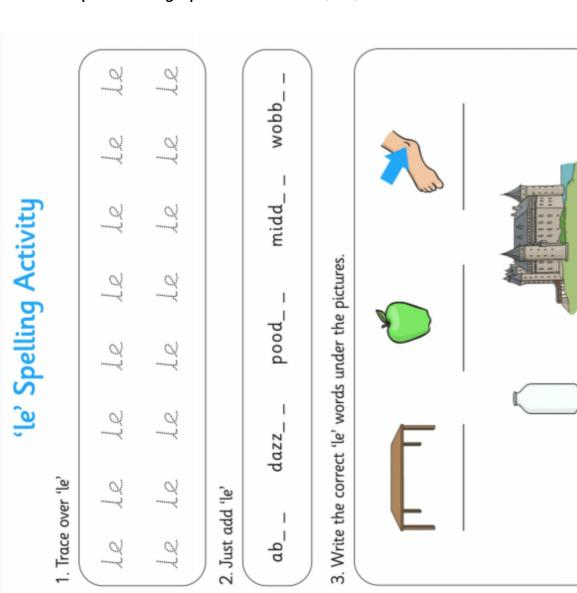
Theyr eating a delicious, green appel.

Peter put his book bag in the midle of the taible so that he wouldn't forget it.

Miss Peel's Group (Phase 6) Begin with the speed sound Set 3 video

Weekly focus: Spelling patterns (le)

Task 2:



4. Write a sentence containing the following 2 words: poodle and ankle.

5. Write a sentence containing the following 3 words: bottle, apple and table.

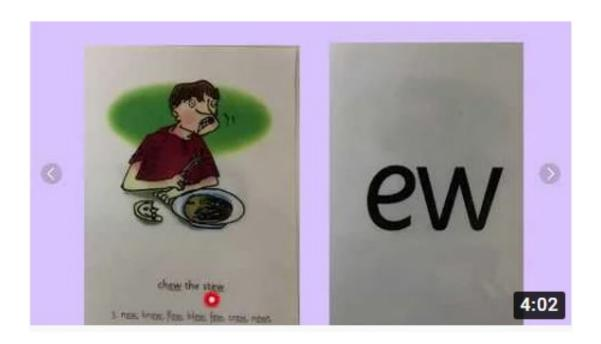
Mr Ashworth's Group

Phase 5 Set I (Focus sound ew)

Begin with the SPEED SOUND Set 2/3 video.

Read all the alternate graphemes: ew oo u-e

Watch the video link below and then complete the phoneme spotter activity on the next page.



Mr Ashworth's Group-find all the oo/ew words

Dear Andrew,

I am having a great time staying at my granny's house for a few days. I planted some seeds last time I was here and I can't believe how much the plants grew! I also went fishing in the pond and found a newt.

Granny needed help to put up a shelf, so I held all the screws. Then, we played cricket and I threw the ball really far! I knew I could do it!

For dinner, Granny made a yummy vegetable stew. After dinner, we had a cake with a candle on top and I blew it out.

It was a busy day and the time just flew by.

I look forward to seeing you soon.

Lots of love, Stewart x





Andrew Green,
23 Tooley Street,
Crewe,
CW1 2DT

Mrs Mahmood's Group (Phase 4)

Today, we are going to answer some yes/ no questions using our phase 4 blends. Read the sentences independently then decide if the answer is yes or no.

Do clocks get cross?

Can crabs clap hands?

Are you fond of plums?

Did a shark ever jump up a tree?

Do trains run on tracks?

Will a truck go up steep stairs?

Can we see the stars on a clear night?

When you get wet, will you shrink?

Will trash jump from a dustbin?



Tricky words to spell oh their

Year 1 and 2 Common Exception Words

Year 1

they the one be once a do he ask friend to me today she school of put we push said no pull go says full are SO by house were my was our is here there his where has love come you your some

Year 2

alathas

door	gold	plant	clothes		
floor	hold	path	busy		
poor	told	bath	people		
because	every	hour	water		
find	great	move	again		
kind	break	prove	half		
mind	steak	improve	money		
behind	pretty	sure	Mr		
child	beautiful	sugar	Mrs		
children	after	eye	parents		
wild	fast	could	Christmas		
climb	last	should	everybody		
most	past	would	even		
only	father	who			
both	class	whole			
old	grass	any			
cold	pass	many			

English LO: Make inferences about characters' behaviour.

Watch the next double page of the story today with Miss Peel then complete the activities over the next 2 slides. https://www.loom.com/share/e551052eb57b4e7d8100ala6d5761f27

Tasks

How do you think Traction Man feels as he goes to rescue the Cupcake?

How does he feel when Doctor Sock and Cupcake laugh at him?

I think that Traction Man feels...

Why doesn't Scrubbing Brush laugh at him?


Scrubbing Brush doesn't laugh at him because ...





English


LO: Make inferences about characters' behaviour.





Year 1 Week 18 - Day 1

A.
$$3 lots of 2 = ?$$



B.
$$20 - 4 = ?$$



$$C.? + 8 = 10$$

Use...




Tens Frames

...to help you



Year 1 Week 18 - Day 1 (answers)


A. 3 lots of
$$2 = 6$$



B.
$$20 - 4 = 16$$



$$C. 2 + 8 = 10$$



Tens Frames ...to help you



Year 2 Week 18 – Day 1

A.
$$7 \times 2 =$$





B.
$$28 + 28 =$$

You choose...

...what to use...
...to help you

C. 90 - 5 =



Base 10

...to help you



Year 2 Week 18 – Day 1 (Answers)

A.
$$7 \times 2 = 14$$





B.
$$28 + 28 = 56$$

You choose...

...what to use...
...to help you

C. 90 - 5 = 85

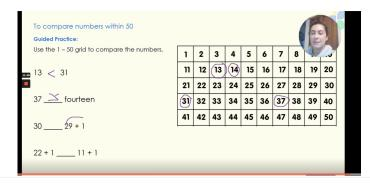


...to help you

Maths LO: To compare numbers within 50

Year I Join Miss Peel for today's maths lesson by clicking link below. If you do not have access, please download the PowerPoint on the remote learning page and complete the activities over the next 2 slides.

https://www.loom.com/share/cc03333dfa7d49f28772c333c90d42b7



- 1. Use a number line to compare these numbers:
 - **a.** sixteen _____ 46
 - **b.** 33____32
 - **c.** 20____21
 - **d.** 31____13
 - **e.** 42____24

Which numbers could complete this number sentence?

f. 3 tens < _____

Maths LO: To compare numbers within 50

Year 1

2. Use the number line to compare the two numbers using words and inequality symbols.

19	20	21	22	23	24	25	26	27	28	29

a. _____is more than_____.

____is less than____.

- 25____23
- 23____25
- **b.** 21 is ______29.

29 is______21.

21____29

3. Compare the numbers using <, > or =.

a. 25____23

b. 32_____thirty-two

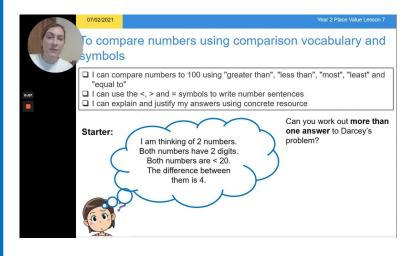
c. 20 + 2 _____29

d. 32 + 4 _____ 10 + 7

e. 20 + 1 = 23 - 3

<u>Year 2</u> Join Miss Peel for today's maths lesson by clicking link below. If you do not have access, please download the PowerPoint on the remote learning page and complete the activities. There are templates for the activities over the next slides.

https://www.loom.com/share/7721226b6f454b24ba8ec4754e18ddf6



Can you choose the right numbers to make these correct?

Task

Year 2 Task 2

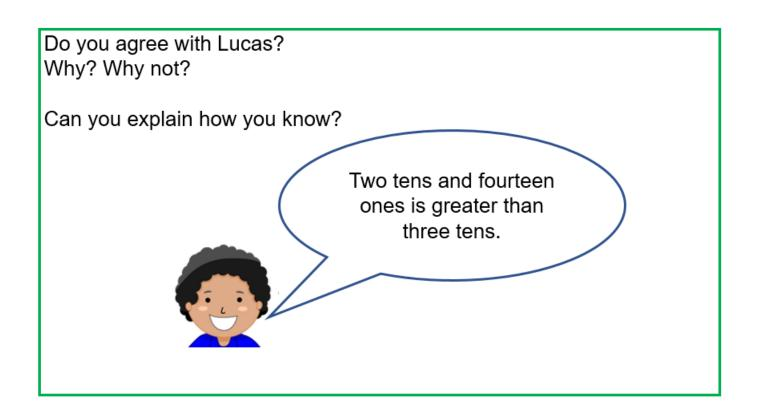
Can you choose the right numbers to make these correct?

Can you put <, > or = in each circle to make these correct?

You could use resources to prove that you are correct.

Year 2 Reasoning challenge

You must explain your answer using 'because'. The answer is on the next slide.



Year 2 Reasoning challenge

Answer:

Do you agree with Lucas? Why? Why not?

Can you explain how you know?

Two tens and fourteen ones is greater than three tens.



You should agree with Lucas because he is right. Two tens and fourteen ones = 34. 34 > three tens or 30.

Extension:

Can you write your own example, but change the words 'greater than' to 'less than'?

Maths (additional activities)

Practise learning your 2 times table with this catchy reggae rap!



Now let's count in 5's


Complete the following sequences:

- a) 5 10 15 ___ 25 ___
- b) 35 30 ___ 20 ___ 10
- c) ___ 25 30 35 ___ 45
- d) 45 ___ 30 25 20
- e) 15 ___ 25 30 ___ 40

Daily PE challenge

Come and exercise with a challenge session delivered by Mr Ashworth!

Click on the tennis ball to access the video link for today's challenge.









Religious Education: Unit 2.3 Jesus, friend to everyone

What can we learn from the stories Jesus told?

Listen to the story of the Good Samaritan and The Lost Sheep, as told by Jesus in one of the gospels of the New Testament. What can we learn from this story?

Jesus told us to love our neighbour. Who is our neighbour? Does this just mean the people who live next door to us?

Task: Draw and write about people who are our 'neighbours', who we might be able to help, in a local and global sense (e.g. refugees, homeless people).



Click on the image to access the video.

Reading time:

I have now set up a class login for you to access the Oxford Owl online e-books, rather than pasting the pages onto this document as this will save paper. These are some of the books from our reading scheme in school so they are matched closely to your child's phonics. Select the book that is closest to your child's book band level. Turn to the next slides for your book titles.

Click on the image or the link below to access

https://
www.oxfordowl.co.uk/




Username: classbarley

Password: Barley 2021

Reading time: Miss Peel's phonics group

(Book band Gold/ White/ Brown)



Username: classbarley

Password: Barley 2021

Reading activity

Look at the front cover and read the blurb below. What do you think Otto will be like? Look at the image on the front cover. What do you think might happen in the story?


Read the first chapter of the story today (up to page II) and discuss what has happened so far.

Why does Charlie not like Otto?



Reading time: Mr Ashworth's phonics group

(Book band Orange/ Turquoise)



Username: classbarley Password: Barley2021

Reading activity


Look at the front cover and read the title together. What do you think might happen in the story?

Turn to page I. Where is Paris? What do you already know about Paris or France? Can you find it on a map?

Read up to page 12. Discuss the story so far. Why do you think the people are saying "There's no such thing as the Eiffel Tower!"?

Reading time: Mrs Mahmood's phonics group

(Book band Yellow/Blue: Phase 4)



Username: classbarley Password: Barley2021

Reading activity

Look at the front cover and ask What are the children carrying and where do you think they are going? Make oral predictions using the clues on the front page.

Read up to page 9. Discuss the story so far and talk about the following questions:

What is a yurt?

Why do you think Mum asks the children to get in the yurt? Do you think she is concerned?