# Nelson St Philip's C of E Primary School

We love to learn. We learn to love. We love and learn together



# **Class Barley**

**Remote learning** 

Friday 5th February 2021

Daily Lesson Timetable	Time (approximately)
Worship and Superstar assembly	15 minutes
Phonics	20 minutes
English	45 minutes
Fluent in 5	10 minutes
Maths	45 minutes
Daily PE challenge	5-10 minutes
Fun Time Friday	Afternoon activities

# <u>Worship:</u>

Today, we are going to say a prayer or dua for Sir Captain Tom Moore and his family. Read the slides below to find out all about why he was so special.

Click on the superstar image to visit our weekly superstar assembly,



Sir Captain Tom Moore 1920-2021

Coronavirus: The 99-year-old war veteran raising money for the NHS - BBC News

# Worship:



Captain Thomas Moore (born 30 April 1920),

Captain Tom, was a former British soldier who served in India and in the Burma campaign during the Second World War.



**JustGiving**<sup>\*\*</sup>



On 6 April 2020, at the age of 99, he began a walk around his garden in aid of NHS Charities Together during the COVID-19 pandemic.

He initially set a target of raising £1,000 by his hundredth birthday by doing 100 laps of his garden.

# Worship:





Within 24 hours, as soon as the public got wind of what he was doing, he smashed that target and his family set a new target.

After seven or eight days, he raised £100,000 and then shot up to £500,000 as more people around the world got involved as his videos went viral.

The final figure raised was over £32 million pounds from people that had donated towards the NHS.

# Worship:



Dear Lord,


We pray for the families who have lost loved ones. May you give them peace and comfort during this difficult time. We thank you for your love and guidance, for the wonderful, courageous people like Captain Sir Tom Moore and the NHS staff who work tirelessly to protect us and keep our country safe.

Amen

# <u>Fun phonics Friday!</u>

### <u>Interactive games</u>

Today, you can explore the online games to practise all the phonics sounds that you have been learning this week. Click on the images to take you to the web links.




### English LO: To answer key questions about a text

Listen to the next part of Traction Man today. Stop the video at 4 minutes 26 seconds. Click on the image or link to access. Now answer the questions below and complete the activity on the next slide.

Traction Man rescues the dolls. He says, "All in a day's work."

What do you think he means?



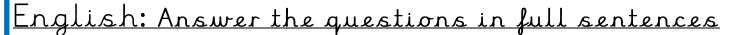


I think he means ... because ...




How does Traction Man show how he feels about his pet?

Traction Man shows how he feels ...




- Q. Do you think Traction Man like his green romper suit? Why?
- Q. What words would you use to describe Granny?
- Q. What is a bonnet?





# Year 1 Week 17 - Day 5

$$A. 4 + ? = 20$$



B. Half of 
$$8 = ?$$




C. 22 - 13 = ?





## Year 1 Week 17 - Day 5 (answers)

$$A. 4 + 16 = 20$$



B. Half of 
$$8 = 4$$



C. 
$$22 - 13 = 9$$

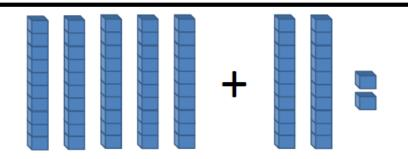


Use...




## Year 2 Week 17 – Day 5

$$A. 50 + 22 =$$



B. 
$$\frac{3}{4}$$
 of 20 =



$$C. 22 + 39 =$$

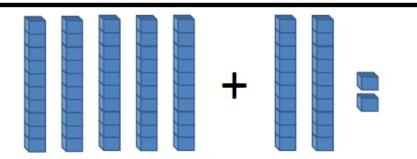





### Year 2

### Week 17 – Day 5 (Answers)

A. 
$$50 + 22 = 72$$



B. 
$$\frac{3}{4}$$
 of 20 = 15



$$C.22 + 39 = 61$$



A number line

Maths LO: To use "more than", "less than" and "equal to" to compare objects to 50

### Year I Lesson: Place value

Join Miss Peel for today's maths tutorial by clicking the link below. If you do not have access to this, please download the PowerPoint on the remote learning page then complete the activities over the next 2 slides.

https://www.loom.com/share/c73e5403e10149488f8bbebbb95500b9

Maths LO: To use "more than", "less than" and "equal to" to compare objects to 50

### <u>Year I: Task I</u>

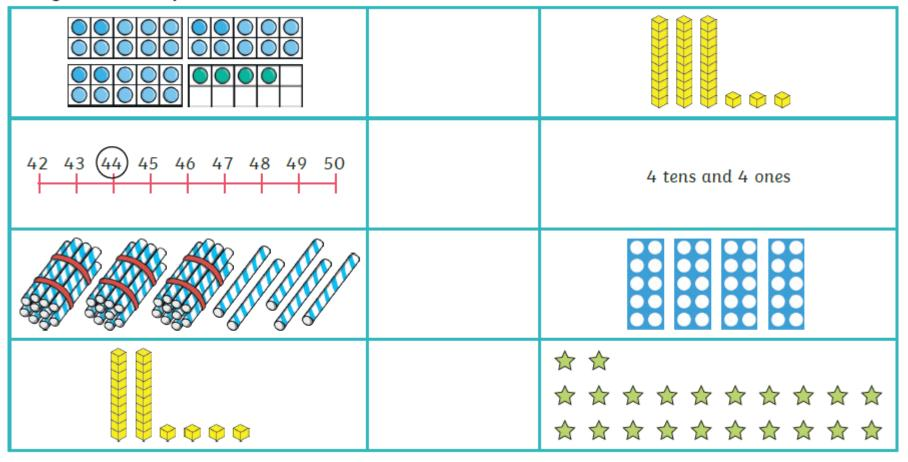
Match the words and symbols.

is more than
is less than
is equal to

>

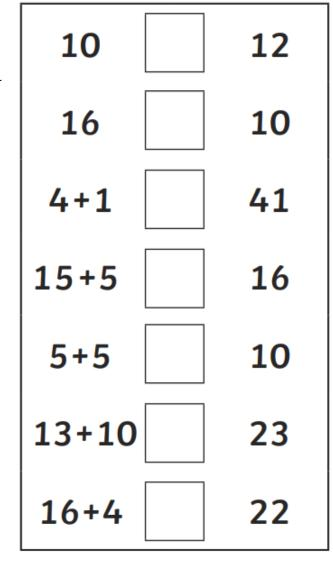
<

Use symbols to compare.



### <u>Year I: Task 2</u>

Put the correct symbol in the box to compare the numbers:



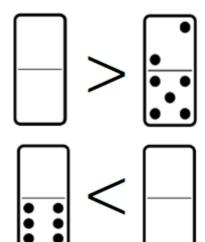
### Challenge!

Circle all the numbers from the track that cannot go in the box. Explain why.



1	2	3	4	5	6	7	8	თ
---	---	---	---	---	---	---	---	---

Complete the blank dominoes.



#### <u>Maths</u>

LO: To use "more than", "less than" and "equal to" to compare objects to 100

### Year 2


Join Miss Peel for today's maths tutorial by clicking the link below. If you do not have access to this, please download the PowerPoint on the remote learning page then complete the activities over the next 2 slides.

https://www.loom.com/share/c73e5403e10149488f8bbebbb95500b9

#### <u>Year 2</u>

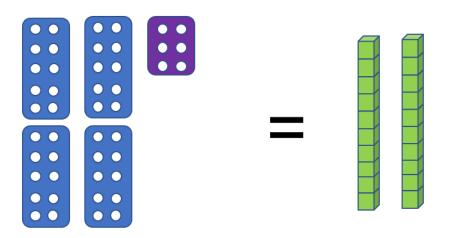
#### **Activity 1:**

Lola and Freddie have represented numbers with tens and ones, or base 10.



#### **Activity 2:**

Can you add some more base 10 to make the number tiles and the base 10 equal? How much did you need to add to make them match?

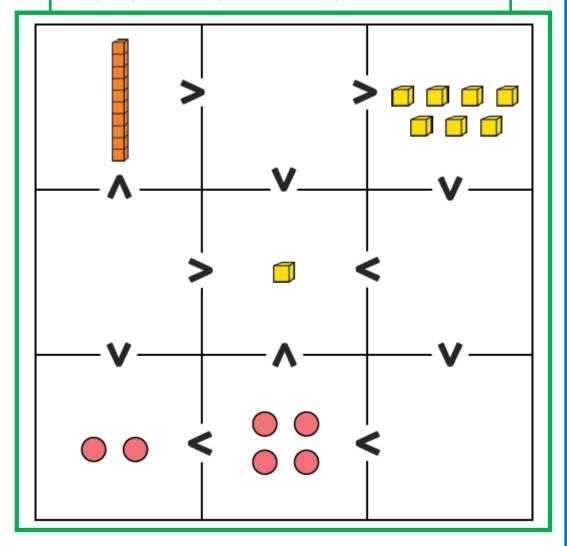


### Maths LO: Tuse addition and subtraction skills to solve a 2 step problem (money)

### <u>Year 2 Activity 3</u>

Put the correct symbol in the box.

Challenge! This is a comparison puzzle. You have to put numbers in the blank boxes. Look carefully at the symbols. Can you solve it?

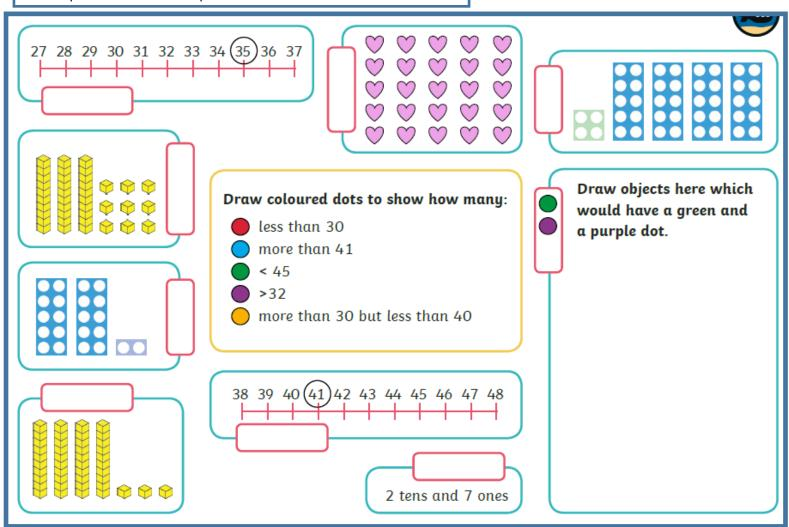


### Maths (additional activities)

Log in to your TTRockStar account and practise your timetables! Your Username and

Password were given out in the front of your home learning book.

Compare the representations below.






Click here to access

# Daily PE challenge

Come and exercise with a challenge session delivered by Mr Ashworth!

Click on the tennis ball to access the video link for today's challenge.





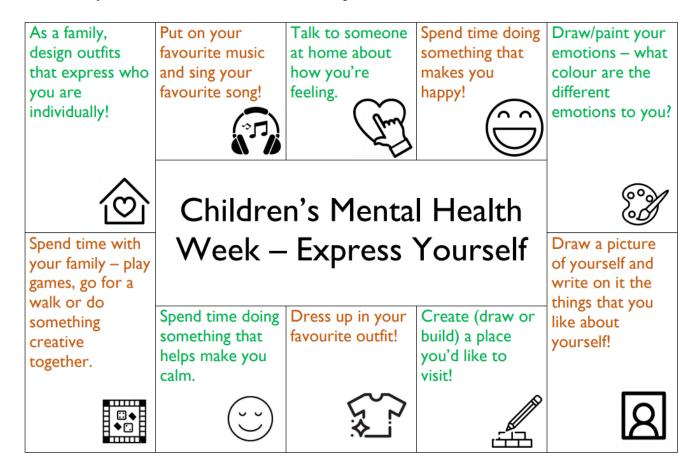




# <u>Fun Time Friday</u>

On Friday afternoons, we would like you to make sure that you have a break from the computer, laptop or any other screen. We want you to take part in fun tasks, which will offer a much needed and well-deserved break from your hard work with online learning.

Have look at some fun activities that you can do this week.



# Fun Time Friday

Have look at some fun activities that you can do this week.

#### Fitness challenge

Challenge someone in your house or someone else you can contact to a fitness battle. See who can do the most sit ups or push ups in one minute, or come up with your own ideas.





# 30 Random Acts of Fun



Make an outdoor obstacle course	Make an indoor Scavenger Hunt	Create a game using food cartons, boxes, and containers	Practice dribbling a ball with each hand for 5 minutes	Surprise your parents by vacuuming the rugs	Ride your bike for 20 minutes	Juggle an inflated freezer bag or soccer ball	
Build a fort with couch cushions and pillows	Make up a dance and teach it to a parent or sibling	Write letters to friends or relatives	Dribble a soccer ball through obstacles	Toss a stuffed animal in the air and catch it 50 times	How many stacked pillows can you jump over?	Design and create your own jump rope	
Make a game with a laundry basket and rolled up socks	Design a workout with at least 4 exercises	t with at you build a tower with rolling a ball at tower with		Play your favorite music and DANCE!	Pick out a game for family game night		
Practice your standing long jump and measure your distance	Jog and/or walk around your home for at least 10 minutes	Weed the flower beds and garden	Play catch with a sibling or parent for 10 minutes	Design an obstacle course in your house or backyard	Jump rope for at least 5 minutes	Hold a plank and count by 5's to 200, 2's to 100	
Write a letter to a teacher	Make a bowling alley with home-made pins	<ol> <li>Each day choose at least one activity to complete.</li> <li>After completing each activity, color in the square.</li> <li>If you want to repeat an activity already completed, great! Enjoy what you love.</li> <li>How many activities can you complete throughout the next 30 days?</li> <li>Take a picture of your completed challenge and share with your friends or teachers.</li> </ol>					

Fun Time Friday

Mindfulness colouring

