Nelson St Philip's C of E Primary School

We love to learn. We learn to love. We love and learn together



Class Barley

Remote education

Tuesday 2nd February 2021

Daily Lesson Timetable	Time (approximately)
Daily Worship	20 minutes
Phonics	20 minutes
English	45 minutes
Fluent in 5	10 minutes
Maths	45 minutes
Daily PE challenge	10 minutes
Science	45 minutes
Reading time	20 minutes

Worship

Click on the dove (a symbol of peace) to take you to today's worship. I'd love to hear your thoughts and reflections so please email any evidence that you have. It could be a written prayer, an object or a picture that you have made, or a photograph of your worship.










Phonics groups

Please begin each phonics session with the speed sound video warm up below. Click to view.

Speed sounds Set 2



Speed sounds Set 3



It is important to remember that all children will secure sounds at different paces, therefore, if there is a particular sound you wish to recap and secure, then please do so. There will also be activities for consolidation of previous sounds as children have to recognise sounds and words as well as learn how to spell them using the correct graphemes. If you feel that your child is progressing well, then try the next group up for a challenge. If you feel that the lesson was too difficult, then you can always try the group below.

Thank you,

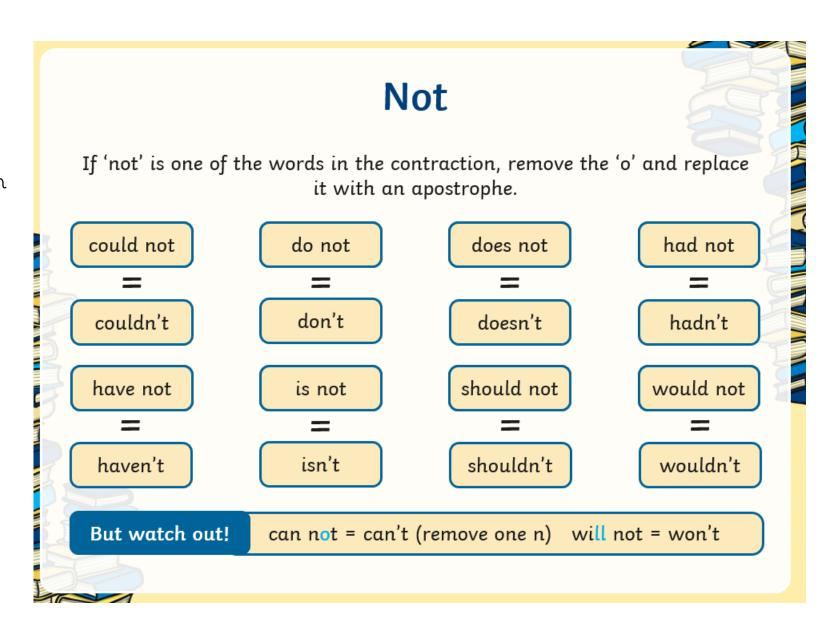
Miss Peel

Miss Peel's Group (Phase 6) Begin with the speed sound Set 3 video

Weekly focus: Contractions.

Today, practise the following contractions.

Try putting them into your own sentence.



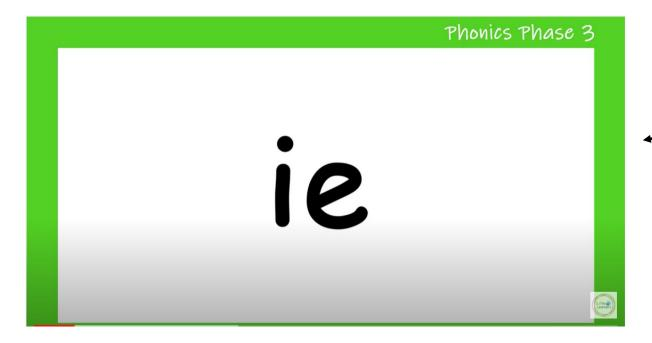
Mr Ashworth's Group

Phase 5 Set I ie (as in igh)

Begin with the SPEED SOUND Set 2/3 video.

Today we are going to look at the alternate /igh/ sound ie. Last week, you learned that this grapheme can also make the /ee/ sound too.

Watch the video below and then complete the activity on the next page



Click to access the video lesson

Mr Ashworth's Group

Phase 5 Set Lie (as in igh)

Phase 5 Real and Nonsense Words for ie

There are many different words spelt with 'ie'. Can you spot which words are real and which are nonsense below? Fill in your key with a different colour for real words and nonsense words then colour in the correct boxes below.

	Key	Real Words	Nonsense Words
--	-----	------------	----------------

zie	cried	replied	clie	
die	grie	stied	lie	
briem	siep	tried	jie	
swied	tied	blied	tie	

Mrs Mahmood's Group (Phase 4)

Let's practise our sentence reading!
Read the caption and match it to the correct image. Turn to the next slide for your second sheet.

Phase 4 Pictures and Captions









Fred and Brent spent a week in Spain.

It is fun to camp in a tent.

I kept bumping into things in the dark.

The clown did tricks with a chimpanzee.

Mrs Mahmood's Group (Phase 4)









Milk is good for children's teeth.

I must not tramp on the flowers.

The frog jumps in the pond and swims off.

A crab crept into a crack in the rock.

Now practise these tricky words:

do when out what

Year 1 and 2 Common Exception Words

Year 1


they the one be once a do he ask friend to me today she school of put we push said no pull go says full are SO by house were my was our is here there his where has love come you your some

Year 2

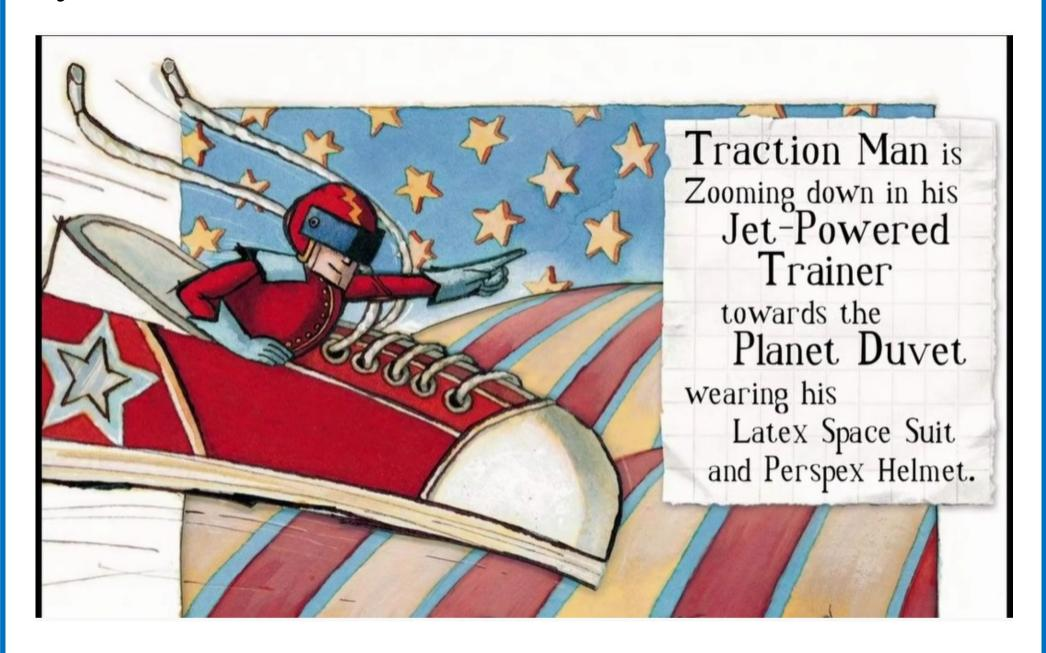
alathas

door	gold	plant	clothes
floor	hold	path	busy
poor	told	bath	people
because	every	hour	water
find	great	move	again
kind	break	prove	half
mind	steak	improve	money
behind	pretty	sure	Mr
child	beautiful	sugar	Mrs
children	after	eye	parents
wild	fast	could	Christmas
climb	last	should	everybody
most	past	would	even
only	father	who	
both	class	whole	
old	grass	any	
cold	pass	many	


English LO: To learn the meaning of new words and use conjunctions in my writing Read the first three double pages of the story and discuss the illustrations.



<u>English</u>



English



English LO: To learn the meaning of new words and use conjunctions in my writing.

Task 1: Complete the vocabulary grid below

Words	What I think it means	Checked meaning
held captive		
latex		
Perspex		

English LO: To learn the meaning of new words and use conjunctions in my writing.

Task 2: Design your own transport machine for Traction Man. It could be a car, an item of clothing (shoe/boot) or another form of transport. Try to be creative with your designs. Write about your design using full sentences. Try to include conjunctions in your writing to extend each sentence.

Conjunctions:

and but because so that when

Example:

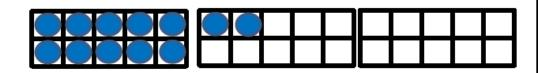
My flying machine has a jet engine so that it can zoom through the air. It has a mini fridge inside because Traction Man gets very hungry when he is on a mission.





Year 1 Week 17 - Day 2

A.
$$12 + 12 = ?$$



B.
$$4 + 6 = ?$$



$$C. 42 - 17 = ?$$



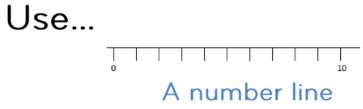
...to help you

Year 1 Week 17 - Day 2 (answers)

B.
$$4 + 6 = 10$$



$$C. 42 - 17 = 25$$



...to help you




Year 2 Week 17 – Day 2

A. 77 - 25 =

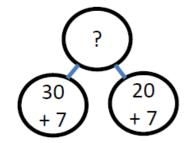
You choose...

...what to use...
...to help you

B.
$$\frac{3}{4}$$
 of 12 =



$$C. 37 + 27 =$$






Year 2 Week 17 – Day 2 (Answers)

A. 77 - 25 = 52

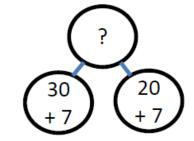
You choose...

...what to use...
...to help you

B.
$$\frac{3}{4}$$
 of 12 = 9



$$C.37 + 27 = 64$$



Maths LO: To find I more/I less than a number to 50

Year 1

Join Miss Peel for today's maths lesson by clicking the link below. If you do not have access to this, please download the PowerPoint on the remote learning page and complete the activities on the next two pages.

https://www.loom.com/share/81c207598c824a9a90a3476d53c28721

1. Fill in the blanks.

There are _____ sweets.

One more than _____is_____.

There are _____sweets.

One less than _____is _____.

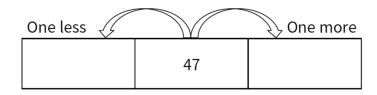
Maths LO: To find I more/I less than a number to 50

2. Look at the representations and complete the sentences.



One more than____is____.

One less than____is____.



One more than____is____.

One less than____is____.

3. Find one more and one less using the circled numbers.

1	2	3	4	5	6	7	8	9	10
11	12	13	14	15	16	17	18	19	20
21	22	23	24	25	26	27	28	29	30
31	32	33	34	35	36	37	38	39	40
41	42	43	(44)	45	46	47	48	49	50


One more than____is____.

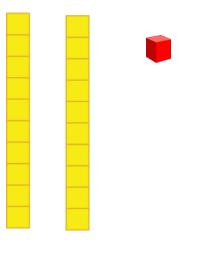
One less than____is____.


One more than____is____.

One less than____is____.

What is I more and I less than the following numbers?



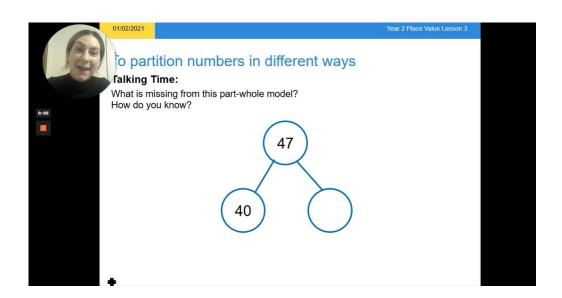




Maths LO: To partition numbers in different ways

<u>Year 2</u> Join Miss Peel for today's maths lesson by clicking link below. If you do not have access, please download the PowerPoint on the remote learning page and complete the activities. There are templates for the activities on the next slide.

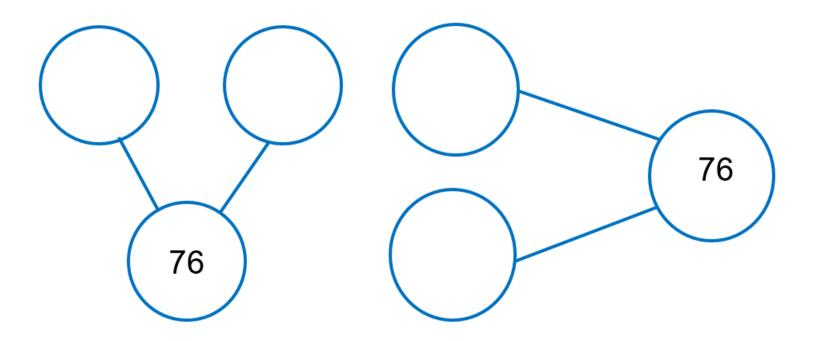
https://www.loom.com/share/463babc3laa64306a7fe42208a7a8d4f



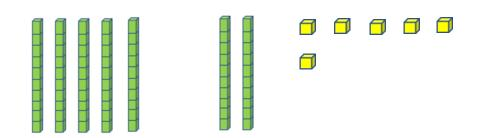
Maths LO: To partition numbers in different ways

Year 2 Task 1

Can you find 5 different ways to partition the number 76.



Top tip! Represent the number 76 using Base 10 to help you partition.



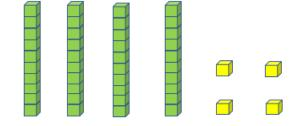
Maths LO: To partition numbers in different ways

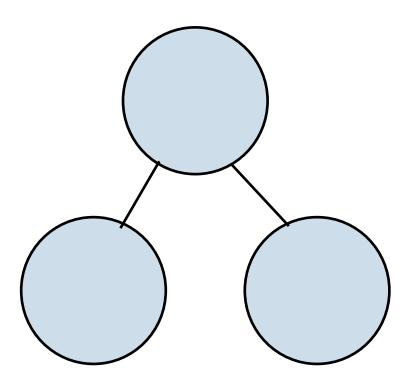
Year 2 Task 2

Activity 2


Here are some tens and ones.

How many different part-whole models
(with three circles) can I make from them?





Maths (additional activities)

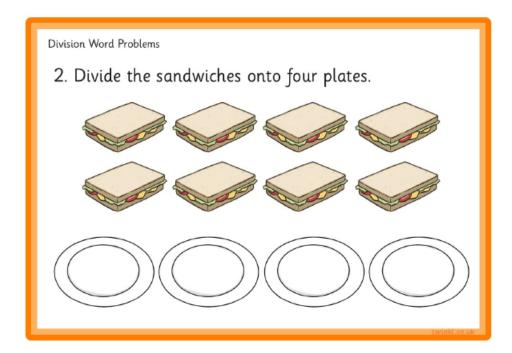


QR CODE

Scan this on mobiles and tablets to quickly open this web page.




Chopper Squad is tablet-friendly and is designed to help with the concept of one more or less and ten more or less than a given number. Select the numbers you wish to play with. Click the link or scan the QR code to access.



Daily PE challenge

Come and exercise with a challenge session delivered by Mr Ashworth!

Click on the tennis ball to access the video link for today's challenge.










Science: Animals including humans

LO: To describe how humans change as they grow

Download the PowerPoint on the remote learning page and talk through the slides together. Then complete the activity on the next page.






Science: Animals including humans (activity)



Human Growth Timeline

Cut out the pictures from the bottom half and place them in the right order to show human growth from the beginning.














Reading time

This week, we are going to share an e-book together. As these are closely matched to phonics, read the chosen text for your phonics group.

Miss Peel's phonics group



Here is the cover of our text this week. It is a poetry book. What are the features of poetry?

- · Can rhyme,
- Creative language,
- Set in verses,
- May have repetitive language,
- Rhythm

Turn to the next slide for your task.

Reading time

Miss Peel's phonics group



Task I: Read the poem and research the following wocabulary: ruined, ancient, jester.

Task 2: Do you think the boy can really see all the things at the castle? What clues are in the text? Did you like this poem? Why/ why not?

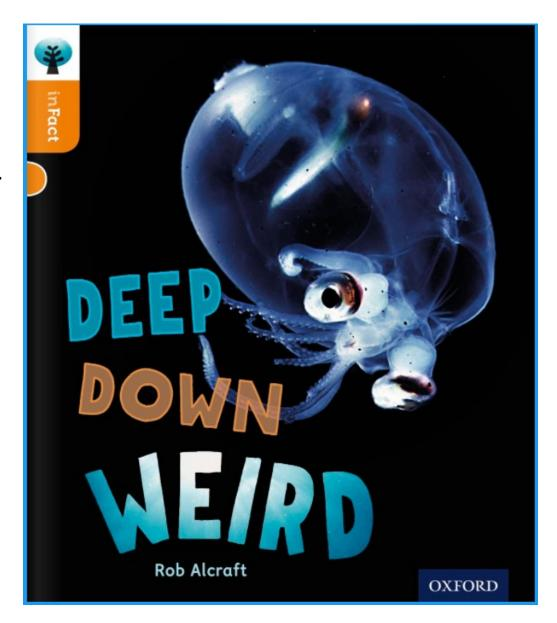
Reading time Mr Ashworth's phonics group

Look at the front cover of the book.

Have you ever seen one of these creatures before? Where do you think it lives? Answer: it's a squid and it lives deep down in the ocean.

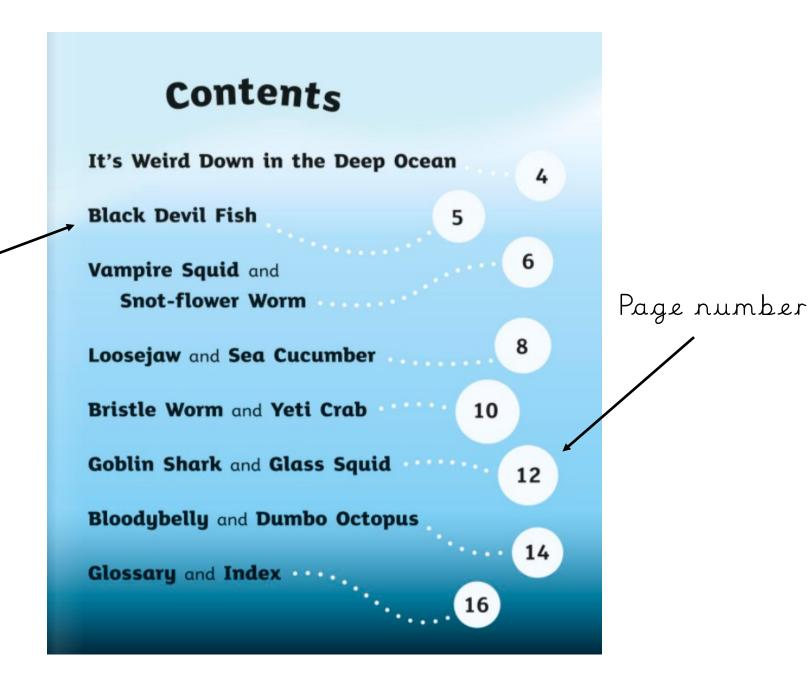
Now read the contents page on the next slide. Discuss how to use a contents page and talk about the weird names of the creatures.

Is this book fiction or non fiction? Which name is your favourite?



Reading time Mr Ashworth's phonics group

Title/sub heading




Reading time Mrs Mahmood's phonic group

Look at the front cover of the book. Do you think this book is fiction or non-fiction? What clues can you find?

Talk about the tree and explain that this is a living plant. On the tree you can see the fruit that it has produced.

What season do you think the photograph was taken in? (Spring/Summer because the fruits look like they are beginning to ripen and the weather looks sunny)

Now read the contents page on the next slide. Discuss how to use a contents page and talk about the different subheadings. Read any unfamiliar words.



Reading time Mrs Mahmood's phonic group

