## **Nelson St Philip's C of E Primary School**

We love to learn. We learn to love. We love and learn together



## Class Pendle Remote Learning

Thursday 21st January 2021

Daily Lesson Timetable	Year 1 (approximately)	Reception (approximately)
Phonics	20 minutes	20 minutes
English	45 minutes	30 minutes
Maths	55 minutes	30 minutes
Art	45 minutes	30 minutes
Reading time	30 minutes	15 minutes
Handwriting/Spelling	10 minutes	10 minutes
PE	30 minutes	30 minutes
Worship	15 minutes	15 minutes

## Mrs Variyam's Phonics

Today's sound is the diagraph... ch



Remember start on the line, then curl around the caterpillar. Then from his head, to his hooves and over his back.

Watch your lesson here

https://www.youtube.com/watch?v=BOAMyO-iGos

Can you write these words in your book?

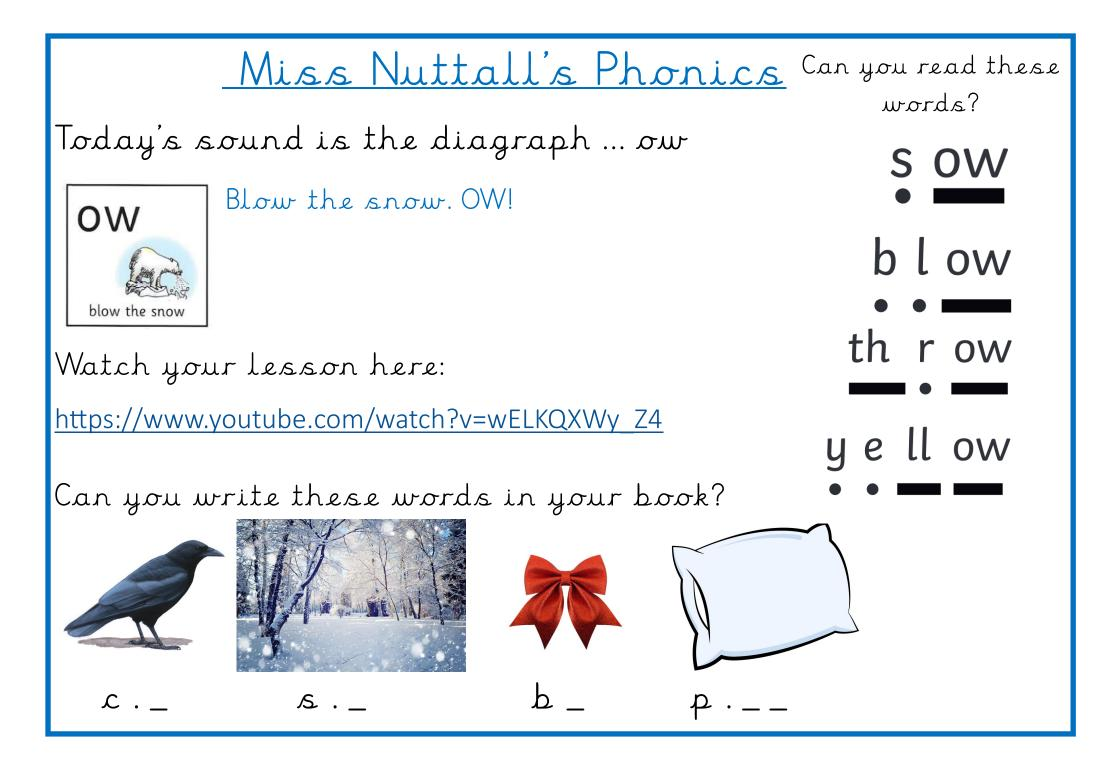






Can you read these words?

<u>ch</u>ug <u>chill</u> mu<u>ch</u> su<u>c</u>h rich



### <u>Mrs Hussain's Phonics</u>

Watch your lesson here;

https://www.loom.com/share/ba406bc19abe40788c1a759c9491642d

Create your own sentences using the words below;

- flip
- grip
- . hand
- . sand









#### <u>Extra Phonics</u>

Remember you can always use games to practice your phonics

- Tricky word snap
- Ispy
- Sound hunt



www.phonicsplay.co.uk

www.phonicsbloom.com

<u>Reception English To give an opinion about a story</u>. Reception, today I would like you to write a book review for the story 'Supertato'

You need to include;

- The title
- The author
- A star rating
- And a drawing of your favourite part

If you need to refresh your memory you can either read the story or watch the story by following the link.

https://www.youtube.com/watch?v=QlaMeNmTG6c



#### Year I English LO: To write the opening of a story.

Today we are going to begin writing our innovated stories. Taking the my turn, your turn approach. I would like you to watch my video. Stopping at the moments I ask to, to write your story.

#### You will need;

- Pencil
- Paper
- Your story mountain



Click the link below to access my teaching.

https://www.loom.com/share/7063718c69214b0493ed2694bb23a1e4?sharedAppSource=personal\_library


If you do not have access to the internet, please try using your story mountain to write the opening and build to your own superhero story. Remember to use all of your year I skills. <u>Reception Maths: To count and order numbers within 15</u>

First, I would like you to listen and sing along to the song 1,2 buckle my show. Follow the link to listen.

https://www.bbc.co.uk/programmes/p038dglc

o If you do not have a printer. Please write the answers in your booklet. sheet below

Next I would like you to complete the work sheet below. Click on the image to increase it's size. Pick the sheet which is most appropriate for you.



1	) 60 60 60 60	_	20 20 20	20 20 20	20 20 20	2)	Ŭ			
	16	17		18	19	)	14	15	16	17
3)		ÎÌ	Î	Î	1	4)				
		Î	Ĩ	Ť						
	Î	Ť	Î	Ť	Ť					
	11	12		13	14		9	10	11	12
5	#	<u>蝉</u> 蝉	<u>蝉</u> 雌	<u>業</u>	*	6)	-	-	-	
Challenge	#	*	*	*	*		( •			
	17	18		19	20		13	14	15	16

#### <u>Year I Maths: To count in 10's</u>

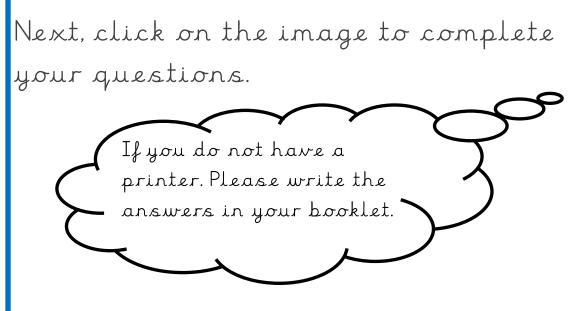
Listen to the song below. You may want to listen to it more than once.

#### https://www.youtube.com/watch?v=7stosHbZZZg

Now click on the link so, Miss Nuttall can talk to you about today's lesson or look at your PowerPoint if you do not have the internet.

21.01.21

https://www.loom.com/share/09031bef770744e18953fb6673ebeb8e



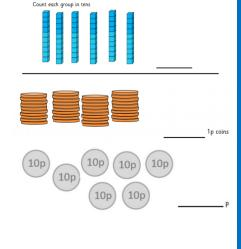
LO: To count in 10's									
Guided Learning Task 1 (colour the numbers said when counting in 10s)									
3	4	5	6	7	8	٩	10		
2 13	14	15	16	17	18	19	20		
2 23	24	25	26	27	28	29	30		
2 33	34	35	36	37	38	39	40		
2 43	44	45	46	47	48	49	50		
2 53	54	55	56	57	58	59	60		
	3   2 13   2 23   2 33   2 43	3 4   2 13 14   2 23 24   2 33 34   2 43 44	aning Task 1 (colour the   3 4   5   2 13   14 15   2 23   2 33   3 34   3 35   2 43   44 45	Image Teach 1 (colour the numbers)   3 4 5 6   2 13 14 15 16   2 23 24 25 26   2 33 34 35 36   2 43 44 45 46	2 3 4 5 6 7   2 13 14 15 16 17   2 23 24 25 26 27   2 33 34 35 36 37   2 43 44 45 46 47	I colour the numbers said when cour       3     4     5     6     7     8       13     14     15     16     17     18       2     23     24     25     26     27     28       2     33     34     35     36     37     38       2     43     44     45     46     47     48			

Nrite the next four numbers that would be coloured if the grid carried on:

When counting from 0 in 10s, the numbers **end** in

Guided Learning Task 2 (write on the line how many 1p coins there are)





#### <u>Maths (Extra activities)</u>

You can keep practicing your maths skills by;

- number songs with <u>Jack Hartmann on You tube</u>
- Playing maths games on <u>Top Marks</u>
- Playing maths games on <u>education.com</u>
- Making numerals out of household objects/ Lego
- Playing dominos
- Playing board games
- Playing cards







#### <u>Art: Portraits.</u>

In Art this half term, we have been looking at the artist Arcimboldo. He is famous for drawing portraits of people. A portrait is a picture of a person. Today you are going to be drawing a self portrait. That means a picture of you.

#### You will need;

- Paper
- Pencil
- Crayons (if you have them)
- Rubber
- A mirror, or a picture of you.

#### <u>Task:</u>

Watch the video below, and follow the instructions to draw a self portrait of your self.

https://www.youtube.com/watch?v=IRp3sBQ-NFU



#### Reading

This week our reading skill is retrieval. Today we are going to make it a little trickier. You are going to find the answers in the text. Reception, your adult can help you to read the text.

#### <u>The Stray Cat</u>

Sam found a cat on his step. He was a stray cat. Same gave the cat milk. The cat liked milk. The cat liked Sam. Sam gave the cat a home. The cat's name was Meg.



1) What did Sam find on the step? 2) What did the cat drink? 3) What was the cat's name? 4) What was the boy's name?

wbc (4 B2M (E Anewere box I) a cat a) milk

#### <u>Handwriting</u>

Today I would like you to practice your handwriting.

You can either practice writing the following sounds in your book 'c, a, o and d'. Letter-join

Or

You can practice these using the letter join website. https://www.letterjoin.co.uk/log-in.html

```
Username: wk23481
```

Password: home

If you are using a tablet or mobile, please draw a capital 'L' starting from the top left corner.

# <u>P.E</u>

Visit our 'PE at Home' page for your P.E challenge with Mr Ashworth



https://www.st-philips.lancs.sch.uk/page/pe-at-home/89749

Or try clicking on the images below for an alternative.



https://www.youtube.com/user/CosmicKidsYoga



https://www.youtube.com/user/ thebodycoach1



https://primarypeplanning.com/home-pe

## <u>Worship</u>

#### Visit our 'Worship at Home' page for our daily worship



https://www.st-philips.lancs.sch.uk/page/worship-at-home/89768