Nelson St Philip's C of E Primary School

We love to learn. We learn to love. We love and learn together



Class Barley Remote education

Thursday 14th January 2021


Daily Lesson Timetable	Time (approximately)
Worship	15 minutes
Phonics	20 minutes
English	45 minutes
Fluent in 5	10 minutes
Maths	45 minutes
Daily PE challenge	10 minutes
Art/DT	45 minutes
Reading time	20 minutes

<u>Worship</u>

Click on the **dove (a symbol of peace)** to take you to today's worship. I'd love to hear your thoughts and reflections so please email any evidence that you have. It could be a written prayer, an object or a picture that you have made, or a photograph of your worship.









<u>Phonics groups</u>

Your child will know which group they are in for phonics. Please follow the plan for the group your child is in as this is tailored to their individual phonics assessment.

If you feel that your child is progressing well, then try the next group up for a challenge. If you feel that the lesson was too difficult, then you can always try the group below.

It is important to remember that all children will secure sounds at different paces, therefore, if there is a particular sound you wish to recap and secure, then please do so. There will also be activities for consolidation of previous sounds as children have to recognise sounds and words as well as learn how to spell them using the correct graphemes.

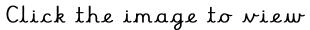
Please also continue to practise the Common Exception Words for your year group. These are words that children must be able to read and write by the end of the year and the children were making amazing progress in these last half term. To consolidate this further, you can ask your child to put these words into oral and written sentences.

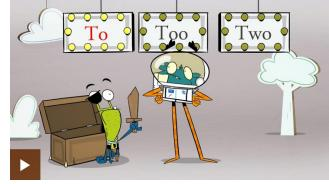
Thank you

<u>Miss Peel's Group (Phase 6)</u>

Focus: homophones

Compare the homophones **to, too, two.** How are they different? We have practised these in class but here is a short clip to refresh your memory.





Now, click on the image here to download a copy of the activity sheet for your written task.

These three words are often misspelled or used incorrectly. Here are some examples of **two**, **too** and **to**:

> I am going **to** the cinema. It is **too** wet to play outside! Can I come along **too**, please? There were **two** fish in the bowl.



Complete the sentences using the correct homophone.

1.	There were cookies left in the tin.
2.	I usually go my gran's house at the weekend.
3.	I didn't need my coat today as it was hot.
4.	I can paint well but I am good at drawing
5.	I like going the park with my friends.
6.	Can we take presents the party?
7.	I am full because I ate much!
8.	I have cats and one dog.

Mr Ashworth's Group (Phase 5 Set I)

Read and say all the /i/ graphemes: i igh ie i-e y (makes i/ ee) Today's focus sound: i-e

Watch the video clip of Mr Thorne and practise reading the **i-e** words. It is important for children to see these words in as many different contexts so that they can consolidate their understanding.

Now, read the sentences below and make 3 of your own.

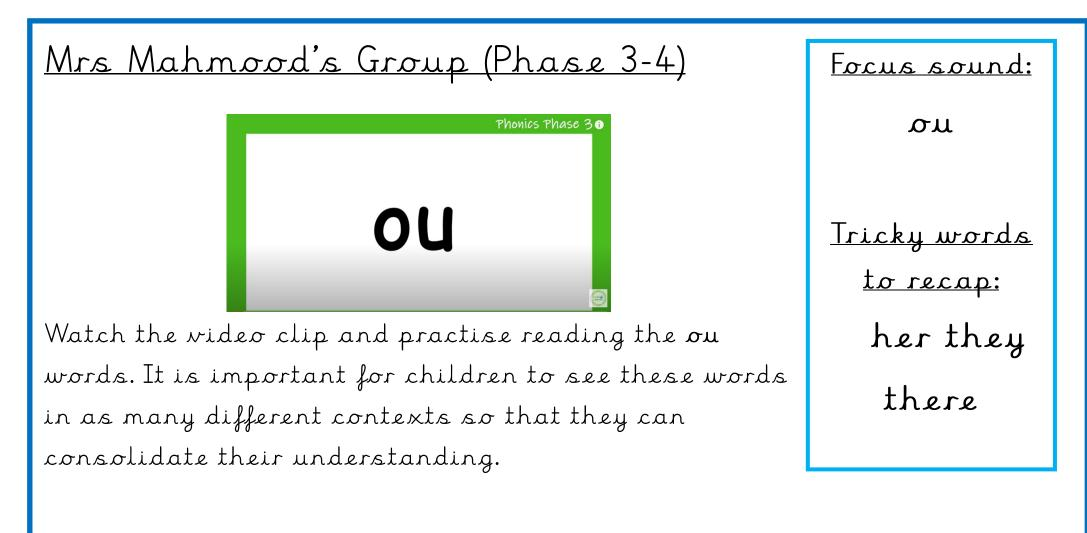
I like to play with slippery slime.

At night, it is time for me to go to sleep.

I like to hide under the slide in the sunshine.

Words to practise: bite five smile ride nine bride





Now, put these ou words into your own sentences:

cloud proud loud found

Year 1 and 2 Common Exception Words

Year 1				
the	they	one		
a	be	once		
do	he	ask		
to	me	friend		
today	she	school		
of	we	put		
said	no	push		
says	go	pull		
are	SO	full		
were	by	house		
was	my	our		
is	here			
his	there			
has	where			
I	love			
you	come			
your	some			

door floor poor because find kind mind behind child children wild climb most only both old cold twinkl www.twinkl.co.uk

Year 2

path

bath

hour

move

prove

improve

sure

sugar

eye

could

should

would

who

whole

any

many

gold hold told every great break steak pretty beautiful after fast last past father class grass pass

clothes busy people water again half money Mr Mrs parents Christmas everybody even

English

LO: To make inferences on a character



First, recap the story opening from yesterday. What does Bob like to do in the morning?



This is where Bob lives. Every morning he rises at six oclock. He has a cup of tea and two eggs for breakfast, before leaving for the rocket launch-pad. on the way he stops to buy a newspaper and some chocolate toffees.

He's on his way to work.





By eight oclock Bob arrives at the launch-pad. changes into his special Man on the Moon suit and boards his fantastic rocket ship.

He must make sure he leaves by a quarter to nine, otherwise he wouldn't make it to the Moon by nine.

on the way he reads the newspaper and does the crossword.






English

LO: To make inferences on a character

Now, we are going to read the next page to find out what happens next. Click on the video link on today's remote learning page to listen to me read it to you. If you don't have access to the video, here are the pages

below:

Page I



<u>English</u>

LO: To make inferences on a character

Page 2



<u>English</u>

<u>LO: To make inferences on a character</u> <u>Task:</u>

What might the aliens be thinking?

How do you know?

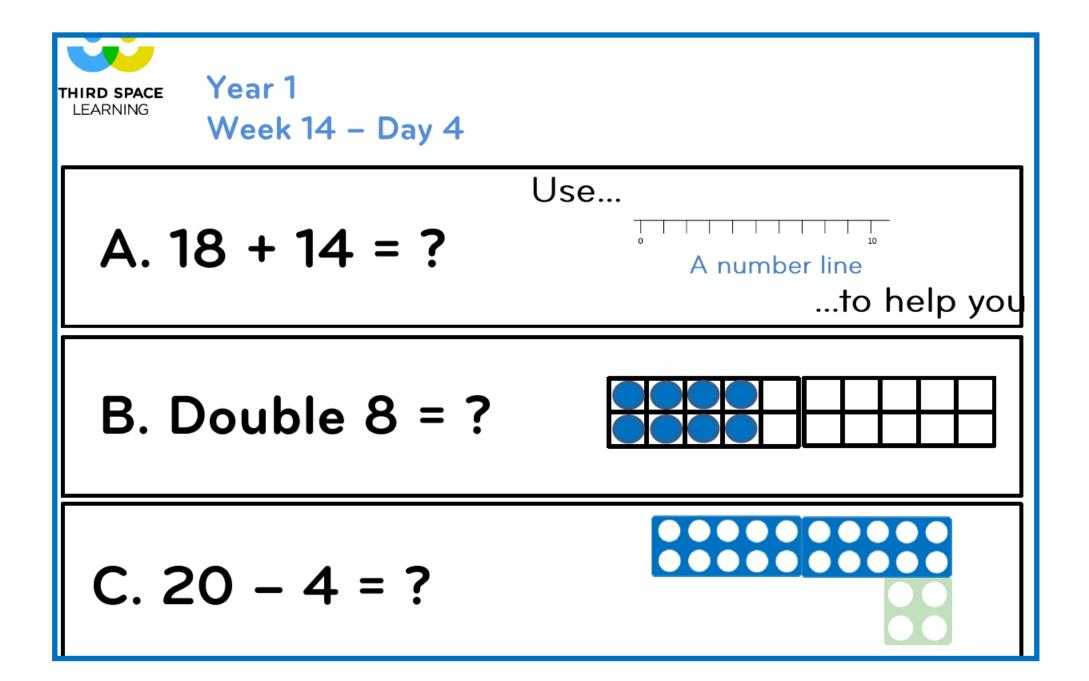


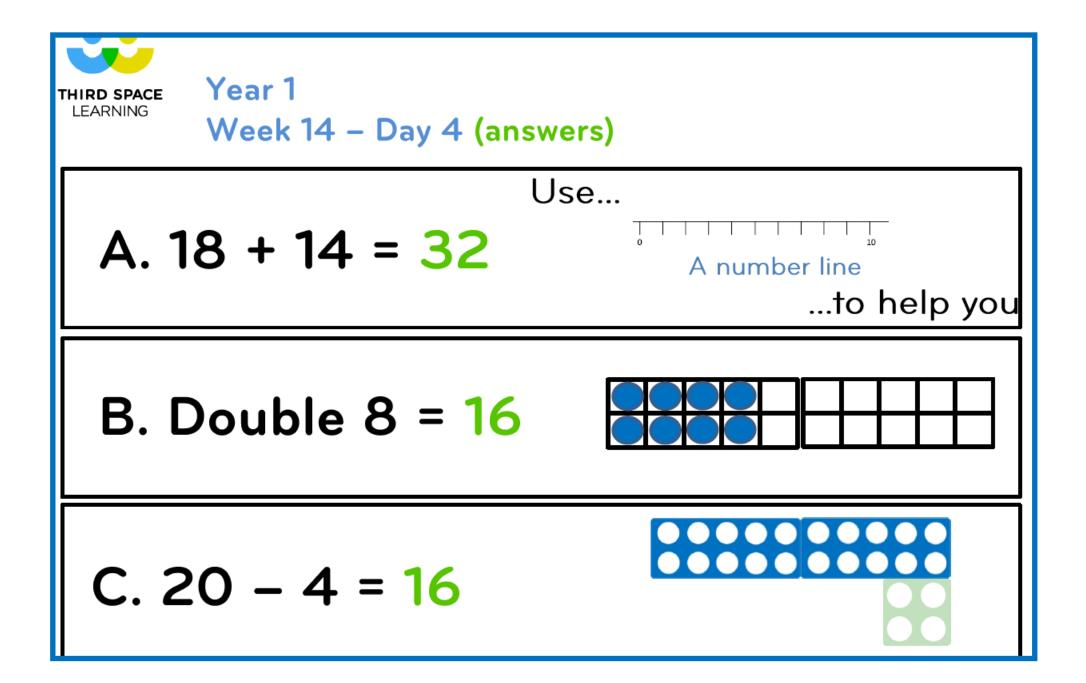
Write your answers in full sentences using the scaffold below:

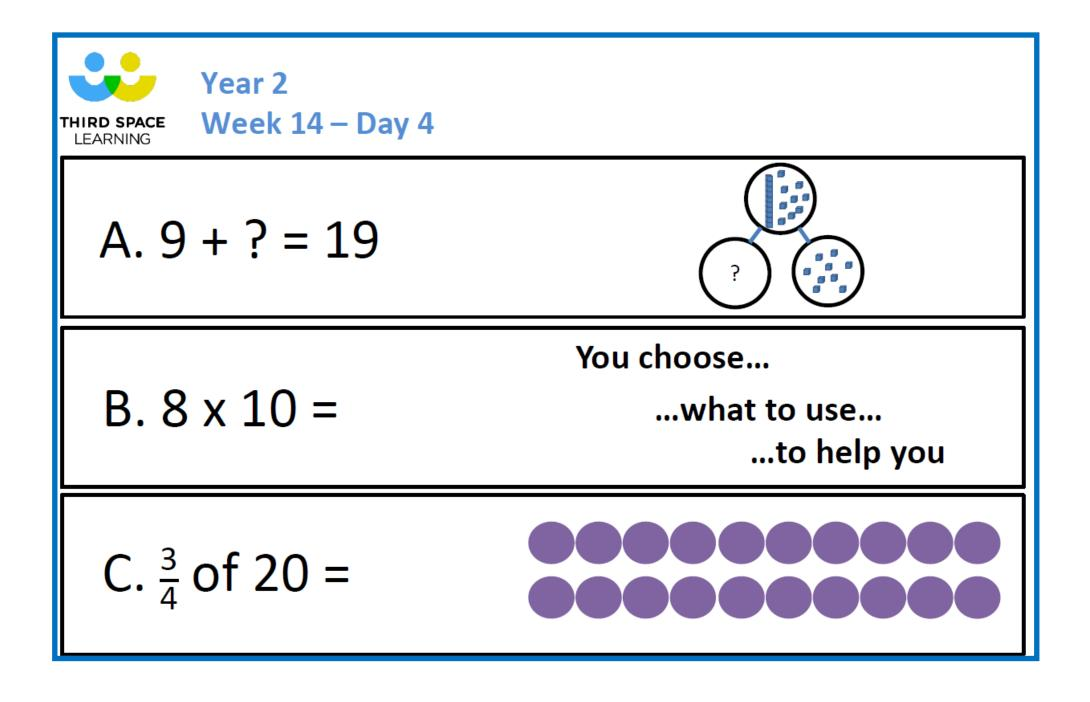
The aliens might be thinking ...

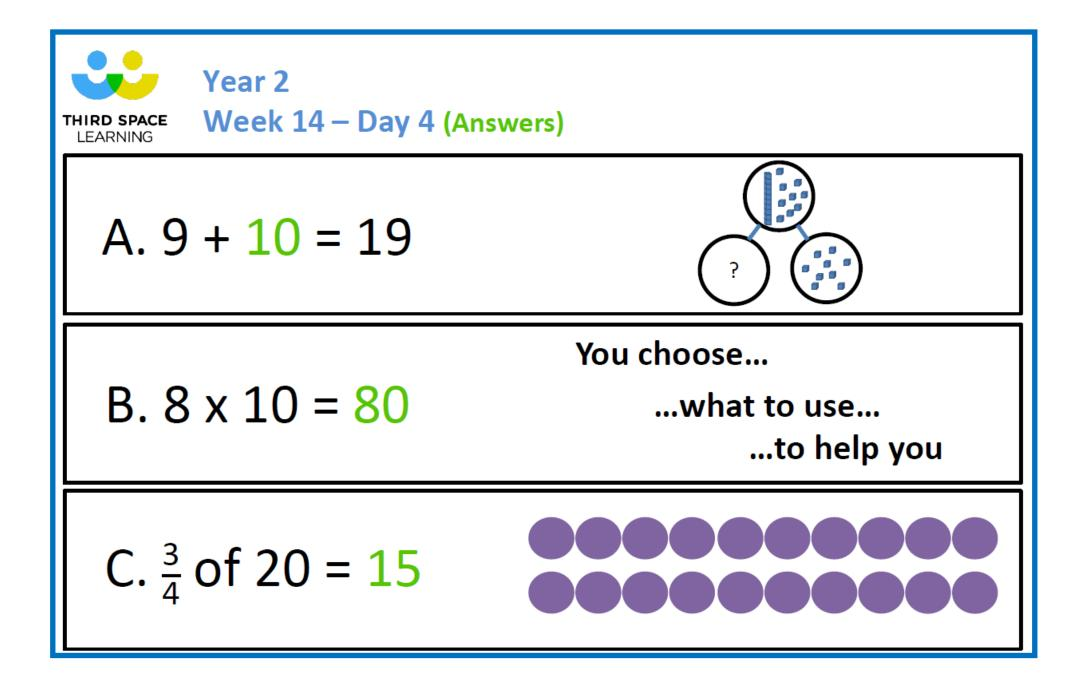
One clue is ...

Another clue is ...










Maths LO: To identify coins and their value (money)

<u>Year l</u>

Today, spend time introducing all the different UK coins and discuss their values. A common misconception for children is that the largest coin has the highest value and the smallest coin has the least value so it is important to address this with the children.



Maths LO: To identify coins and their value (money)

<u>Year I Task</u>

Spend time exploring with all the different coins you have at home. Can you add up the pennies? Which is the highest in value? Which is the least in value? You can cut out the coins below and label them.



Maths LO: To count in Ip,2p,5p,10p and 20p coins

Year 2 Read through the PowerPoint and complete the task sheet below

Click here to download today's Powerpoint

To count in 1p, 2p, 5p, 10p and 20p coins

Success Criteria

□ I know the symbol for pence (p) □ I can count in 1p, 2p, 5p 10p and 20p coins □ I know which coins are silver and which are copper **1. a.** What is the total of the coins below?







b. What is the total of the coins below?





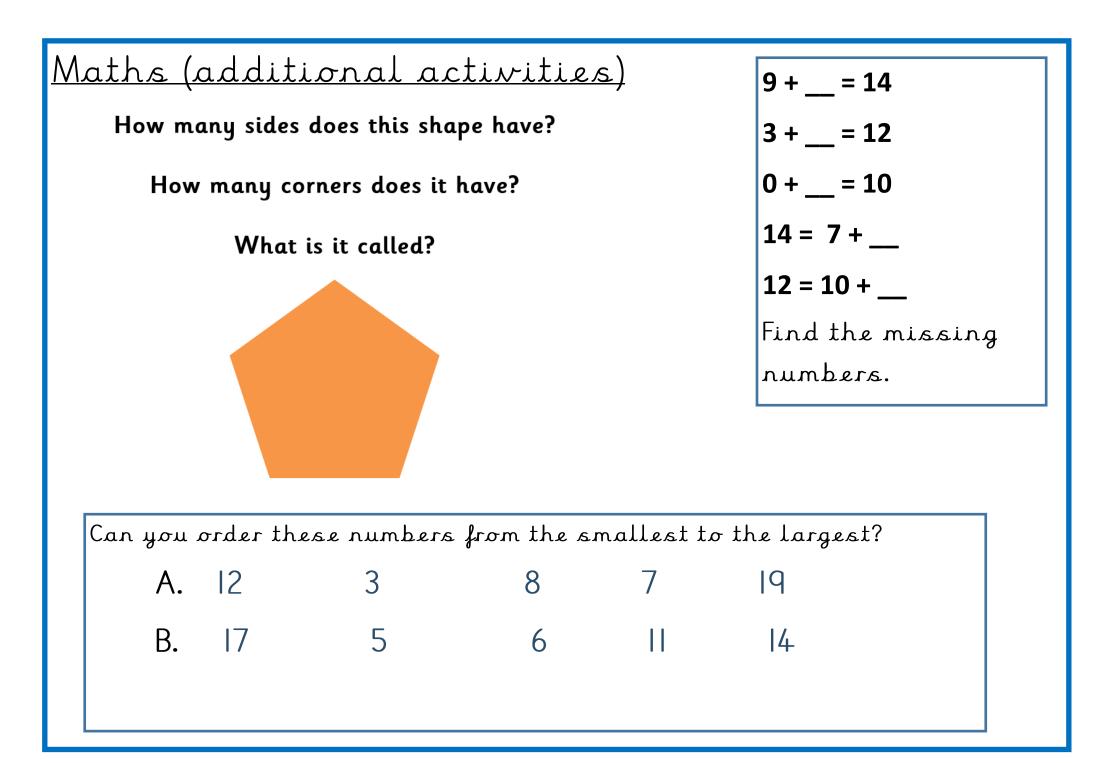


c. True or false?



d. True or false?





Daily PE challenge

Come and exercise with a challenge session delivered by Mr Ashworth!

Click on the tennis ball to access the video link for today's challenge.





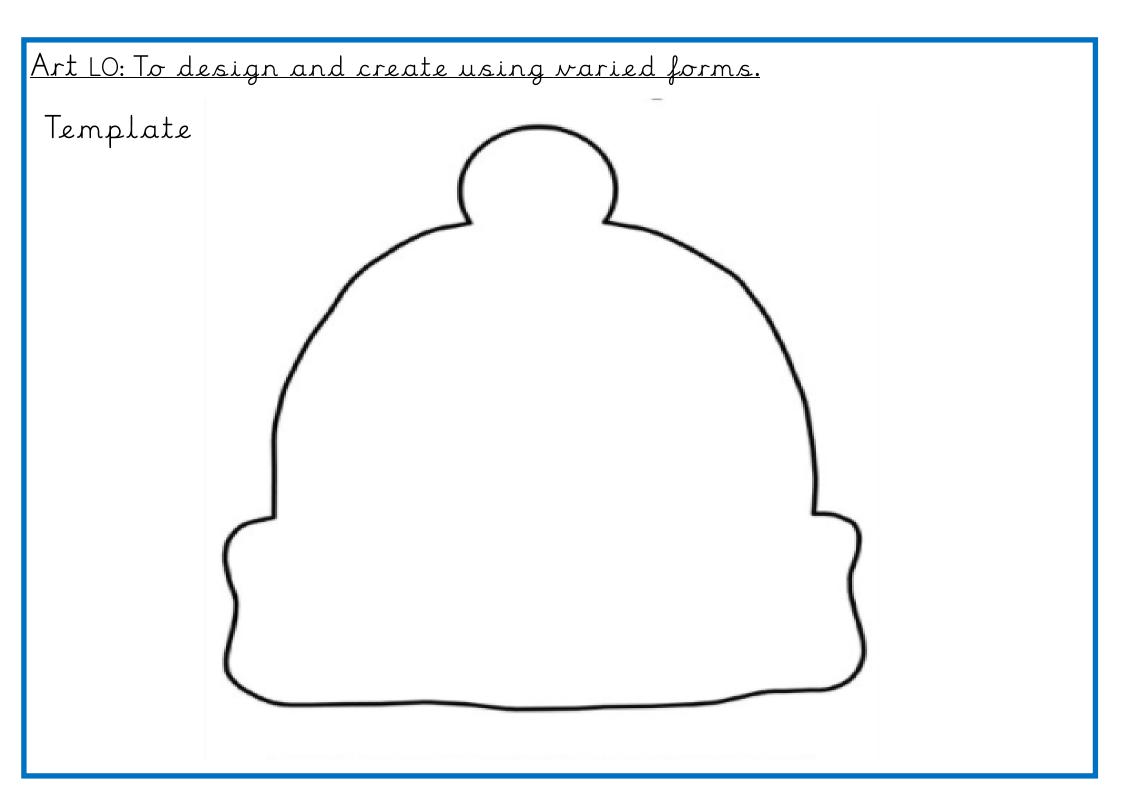


<u>Art LO: To design and create using varied forms.</u>

Brrrr… it's chilly outside again! Today, you are going to design your own winter clothes using different resources. You can use pieces of fabric, crayons, tissue paper or other resources that you have available in your house. I have also set you a '2do' on Purple Mash so let's get creative! There is a template on the next page should you wish to use it.



Your 2do activity on Purple Mash Winter Clothes Brrr it's cold! Which clothes should I wear to warm up?



<u>Reading time</u>

LO: To practise my personal spellings

Today, use the pyramid method to practise your personalised spellings

E.g. c co cou coul

could

Now, enjoy listening to an online story to finish off your day. You could listen before you go to bed; it may help you to sleep.

