Nelson St Philip's C of E Primary School

We love to learn. We learn to love. We love and learn together



Class Barley Home learning

Friday 20th November 2020

Daily Lesson Timetable	Time (approximately)
Phonics	25 minutes
English	45 minutes
Fluent in 5	10 minutes
Maths	45 minutes
Additional phonics booster	30 minutes
Reading time	30 minutes

Year I

Today's sound is the split digraph u-e. Watch the RWI online tutorial. Have your home learning book and pencil ready to write down some of the u-e words.

<u>https://www.youtube.com/watch?</u> <u>v=Yj8FpQ375IM</u>

Tricky words to practise: looked, called, asked,

Year 2

Today's sound is the sound e-e. Watch the RWI online tutorial. Have your home learning book and pencil ready to write down some of the e-e words.

<u>https://www.youtube.com/watch?</u> <u>v=Rw7waexWb6Y</u>

Tricky words to practise: Great, break, steak, climb, crumb <u>English</u>

LO: To use noun phrases (adjectives to describe nouns) in my sentences.

Task: Make a collection of adjectives/ noun phrases to describe the tiger. Now put these into sentences to write a description.

Remember to use the correct punctuation and conjunctions to extend your writing.

Possible conjunctions:

and, but, because, so that, when

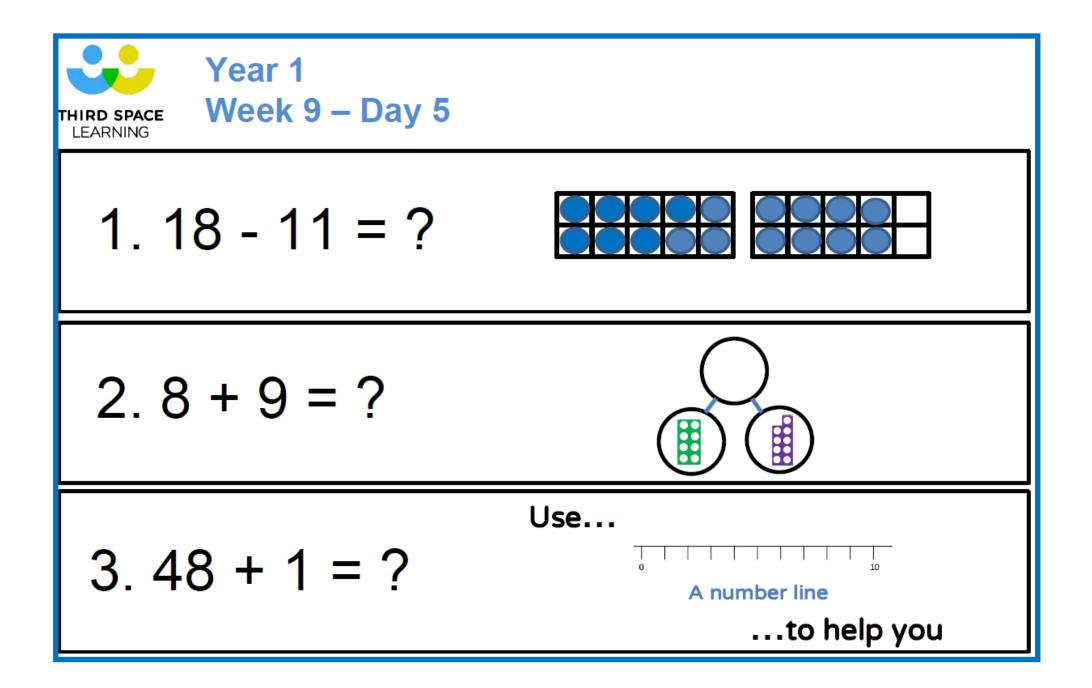
Possible adverbs:

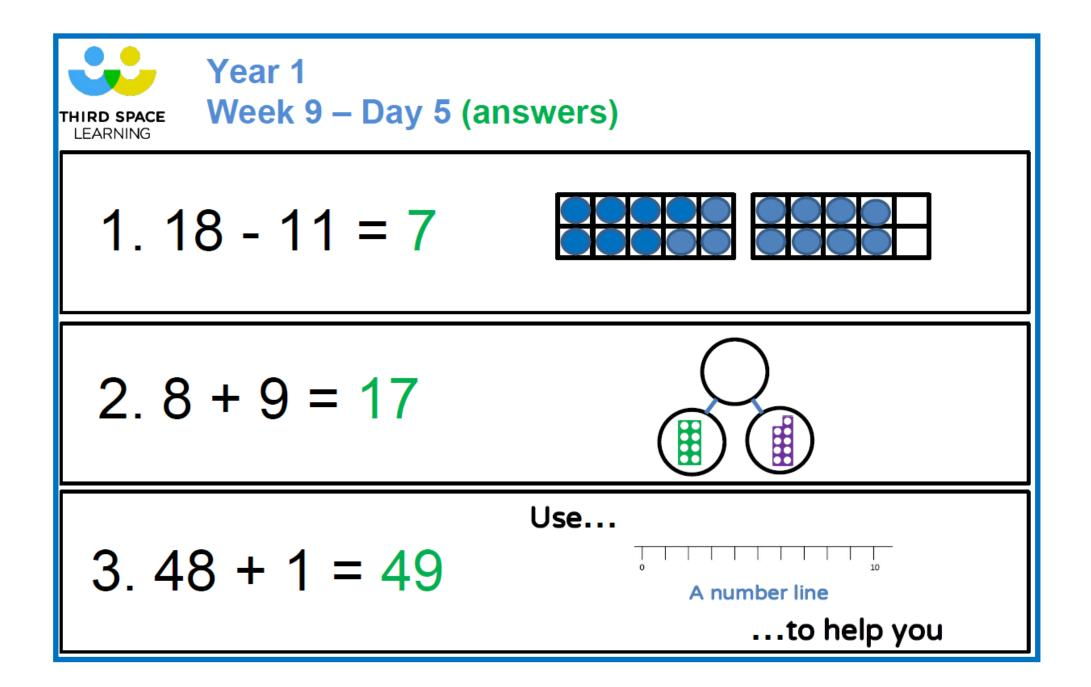
quickly, gracefully, carefully, briskly What does it look like?

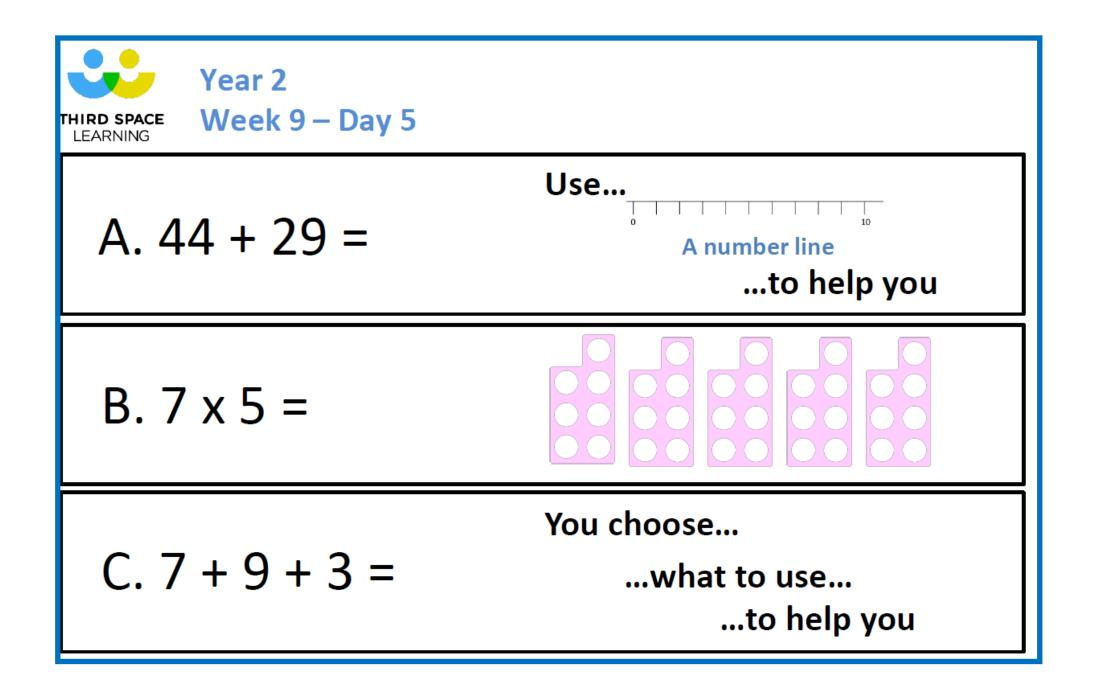
What characteristics might you find?

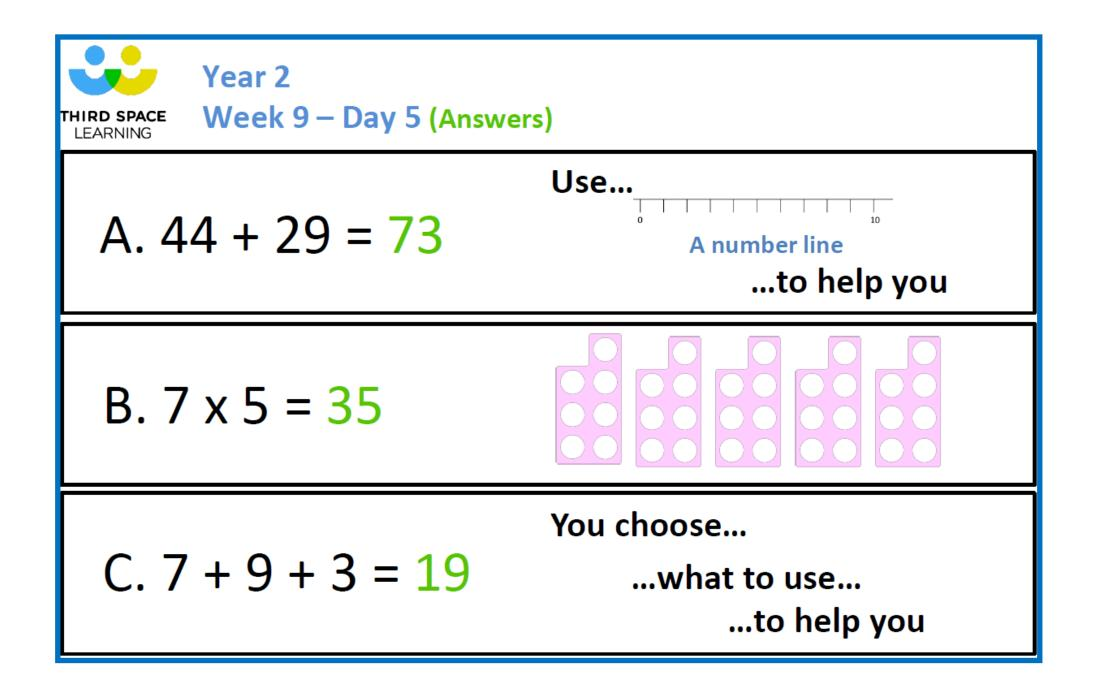
What adverbs could you use to describe how it moves and eats?











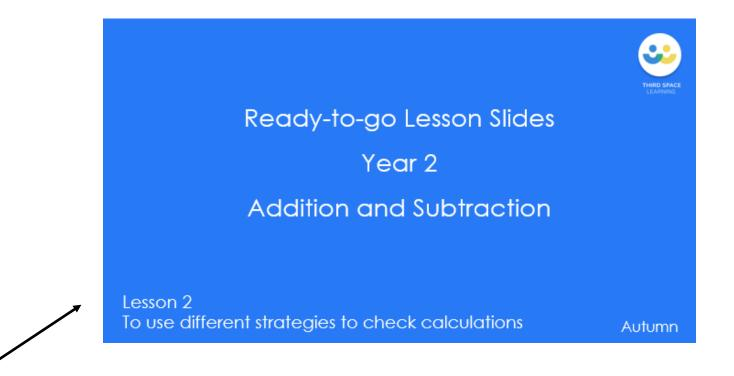
Maths LO: To use a part/whole method

Year I (numbers within 10) Please download the PowerPoint for today's teaching slides. Complete the independent activities in your books.



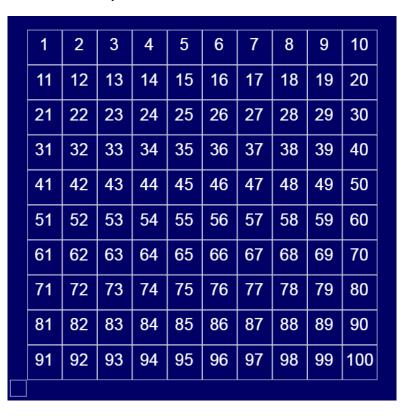
Please click on the image to access the PowerPoint Maths LO: To use different strategies to check calculations

Year 2 (numbers within 20) Please download the PowerPoint for today's teaching slides. Complete the independent activities in your books.



Please click on the image to access the PowerPoint

<u>Maths (additional activities)</u>



Use the 100 square to practise counting forwards and backwards in 2, 5, 10's from any given number. Write the numbers down in your book.

Preparing for phonics <u>screening</u> Hard and Soft C The soft **c** sound is made when the letter **c** meets **e**, i, or **y**. (cell and city) The hard c sounds is made when the letter c meets a, o, or u. (cat and corn) Today, you will focus on reading Directions: Cut out the words at the bottom of the page and glue them into the correct box. words containing the soft and Soft C Sound Hard C Sound hard 'c' sound. Click here to download a сору.

cab	cent	car	cat
rice	cow	face	cookie
city	pencil	cold	dance
spicy	cube	mice	cup

<u>Reading time</u>

Today, I'd like you to choose a **non-fiction** book from your home. Read it to an adult and discuss the key features <mark>(contents page, photographs, factual</mark> information, glossary).

You can always choose an online e-book that matches your current reading book band. Click on the website/ image below. It is free to register if you don't already have an account:

https://www.oxfordowl.co.uk/for-home/find-a-book/library-page/

