Nelson St Philip's C of E Primary School

We love to learn. We learn to love. We love and learn together



Class Barley

Remote education

Wednesday 26th May 2021

Good afternoon everyone,

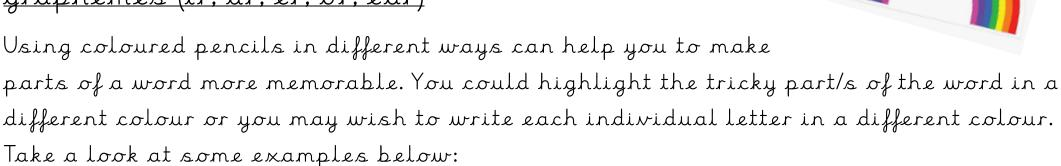
Please find the lessons for the afternoon. I will email you tomorrow with the remote learning for the next two days. We will all be back in school on Monday 7th June as normal. Please email me if you have any questions.

Kind regards, Miss Peel

Daily Lesson Timetable	Time (approximately)
Phonics (Bounce Back)	20 minutes
English	45 minutes
Design Technology	60 minutes
Reading time	20 minutes

Bounce Back phonics session

Focus: Spelling words containing alternate graphemes (ir. ur. er. or. ear)



earthquake pearl

Today, practise reading and spelling the following alternate 'ir' words using rainbow writing:

worship work worst pearl earthquake thirsty Burnley hurting

Now, have a fun time phonics game online. Click on the image and select the sound you want to practise. Click on the 'Revise all' for a challenge.



Year 1 and 2 Common Exception Words

Year 1

the	they	one
α	be	once
do	he	ask
to	me	friend
today	she	schoo
of	we	put
said	no	push
says	go	pull
are	so	full
were	by	house
was	my	our
is	here	
his	there	
has	where	
I	love	
you	come	
uour	some	

Year 2

door	gold	plant	clothes
floor	hold	path	busy
poor	told	bath	people
because	every	hour	water
find	great	move	again
kind	break	prove	half
mind	steak	improve	money
behind	pretty	sure	Mr
child	beautiful	sugar	Mrs
children	after	eye	parents
wild	fast	could	Christmas
climb	last	should	everybody
most	past	would	even
only	father	who	
both	class	whole	
old	grass	any	
cold	pass	many	
Intel court			

English LO: To write a set of instructions

We have been learning the poem 'The Owl and the Pussycat' by Edward Lear. In the poem, the Owl and the Pussycat get married.

Discuss what the celebration cake might be (chocolate/carrot cake, 3 tier with blue icing?) What type of cake would you like?

Today, you are going to design and write your own instructions on how to make a wedding cake. Look at the key features of instructional writing on the next few slides and use the scaffold to help you write your own.

What ingredients might they use?

Make a list

How much?

Pinch of Spoonful of

Cup of

Drop of

Scoop of

Ladle of

Measure of

Jar of

Jug of

Bowl of



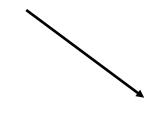






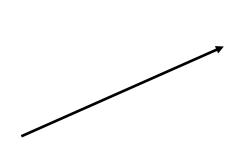
English LO: To write a set of instructions

Try to include adverbs



How?

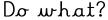
Slowly Carefully Gently Gradually



Use time words (time adverbials) to order the instructions

When?

First Then Next Finally Use a range of different verbs



Command verb

Sprinkle

Fold

Stir

Mix

Beat


Pour

Add

Bake

Smooth

Ice



English LO: To write a set of instructions

Here is a modelled scaffold for you to read. Use this to help you write your own instructions.

My Wedding Cake Recipe

- 1. First, put the sugar and 100g of butter in a large mixing bowl and mix it together.
- 2. Gradually sift the flour into the bowl and continue to stir.
- 3. Then, gently beat in 3 large eggs.
- 4. Carefully add some vanilla extract and a spoonful of honey.
- 5. Next, place in a baking tin and cook for 30 minutes.
- 6. After your cake has cooled, decorate with sky blue icing.
- 7. Finally, gently stick some edible, yellow stars on to your cake.



Art/DT LO: To design a cake

<u>My Wedding Cake</u>

This morning, you wrote your own instructions on how to make a wedding cake for the Owl and the Pussy-cat. This afternoon, I'd like you to draw and label your own cake design. Remember, you can be as creative as you'd like! Try to think of all the things that the Owl and the Pussycat might like. I have also set you an extra 2do activity on Purple Mash!





Extra activity: 2do activity on Purple
Mash



Reading time:

Login to our Oxford Owl e-book account and choose a book to read today.

Click on the image or the link below to access Oxford Owl for School https:// www.oxfordowl.co.uk/ Teaching resources and expert school improvement support • Remote learning guidance and support • Award-winning subscriptions and leadership support • Free teaching resources and eBooks Join us Log in About Oxford Owl for School 🔰

Username: classbarley

Password: Barley 2021