## Nelson St Philip's C of E Primary School

We love to learn. We learn to love. We love and learn together



## **Class Pendle**

**Remote Learning** 

Friday 5th March 2021

**WORLD BOOK DAY part 2** 

Daily Lesson Timetable	Year 1 (approximately)	Reception (approximately)
Phonics	20 minutes	20 minutes
Maths	20 minutes	20 minutes
Task	30 minutes	30 minutes
Task 2	30 minutes	30 minutes
Task 3	20 minutes	20 minutes
Task 4	15 minutes	15 minutes
Handwriting/Spelling	10 minutes	10 minutes
Worship	15 minutes	15 minutes

## Mrs Variyam's Phonics

Today we are going to focus on our tricky words. First I would like you to listen to this tricky word song.


https://www.youtube.com/watch?v=TvMyssfAUx0

Next, I would like you to read the story. Can you find all of the tricky words.


Phase 2: Tricky Word Spotter Story

Rob the Robot at the park


Click the image to enlarge it.



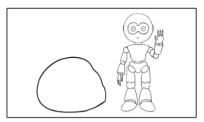
Rob the Robot is at the park.




He sits on a rock in the sun.




Rob the Robot is hot.



He gets off the rock.



He puts on his cap.



Rob the Robot has to go to the tap.

### Miss Nuttall's Phonics

Today we are going to focus on our tricky words. First I would like you to listen to this tricky word song.

https://www.youtube.com/watch?v=TvMyssfAUx0

Next, I would like you to read the story. Can you find all of the tricky words.


#### Phase 3: Tricky Word Spotter Story

Rob the Robot meets Roz

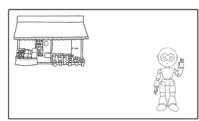
Click the image to enlarge it.



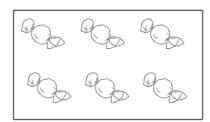
Rob the Robot went on a bus.




He went to the shop.



It was far to the shop.



In the shop he got six sweets.



Then he met Roz the Robot.



Roz was sad.

### Mrs Hussain's Phonics

Today we are going to focus on our tricky words. First I would like you to listen to this tricky word song.

https://www.youtube.com/watch?v=R087lYrRpgY

Next, I would like you to read the story. Can you find all of the tricky words.

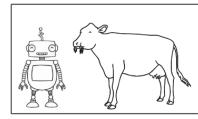
Phase 4: Tricky Word Spotter Story

Click the image to enlarge it.


Rob the Robot at the Farm



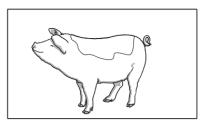
Rob spent a week on the farm.




When he went into the barn, there were some cows.



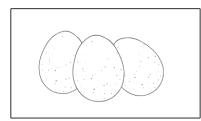
There were some pigs in the barn too



One little pig had mud on its back.



"They like to have mud baths!" he said. "So do I!"



Near the back of the barn, there were some eggs. "What is in the eggs?" he said.



#### Maths:

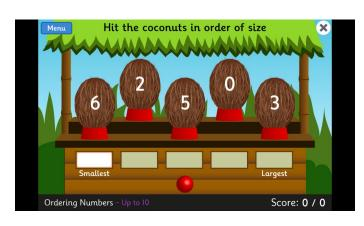
During World Book Day we learn lots about reading. But... we do not want to loose our maths skills. So today we are going to practice our maths skills through some games.

#### Reception

Please practice ordering numbers from the smallest to the largest.

If complete 0-10 is too easy. Have a go at 0-20

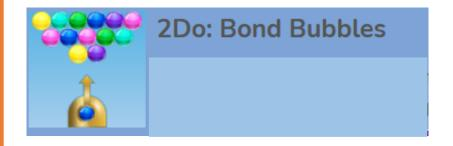
https://www.topmarks.co.uk/ordering-and-sequencing/coconut-ordering



#### <u>Year l</u>

Please complete your Purple Mash 2 do 'Bubble Bond' Shoot the bubbles to make the number shown on the left side of the screen.

Please complete Challenge A



#### Giganotosaurus Reading Task I

First, I would like you to watch my video. I am going to read to you another story by Jonny Duddle, our Author.

https://www.loom.com/share/eb00dba4070b4474998ca5f82a39c4b4

#### <u>Task:</u>

Please complete a book review of this story. Using the templates below

Remember to write in full sentences, using capital letters, finger spaces, Fred

Mu Book Review

fingers and full stops. Click the images to enlarge them.

	My Book Review  Name:  Date:	Title:
Reception	Book Title:  How did you feel about this book?	Did you like the book? Rate the book by colouring in the stars.
		What was your favourite part?
	Draw your favourite part of the book.	
		Draw your favourite scene from the book.

#### Top Trumps- Make your own character.? Reading task 2

When an author creates a story they have to think hard about each of the characters. What will they be like? Kind, clever, beautiful, strong and many more different things.

Today, I would like you to create a new dinosaur character for the story Giganotosaurus.

On the next page you will find some Top Trump cards that Jonny Duddle has already created for his characters. When you create your character I would like you to think about what they will be like. And, just like Jonny I would like you to score then out of 20. The higher the number the more of that quality they have.

For example. If there speed score is 20. They would be fast like a cheater. If there speed score is 2, then they will be slow like a snail.

#### Top Trumps- Make your own character.? Reading task 2

Your top trump card must include

- Dinosaurs name
- Intelligence (How clever are they?)
- Speed (How fast are they?)
- Strength (How strong are they?)
- Friendship level (Are they kind or mean?)

Remember your scores must be out of 20.










#### Label the dinosaur. Reading Task 3

Use the clues provided, to label the dinosaur. If you do not have a printer for this activity. You can point to the correct body part or copy a drawing on the dinosaur.



Where is the dinosaurs ...

Tail-This is long and thin.

Mouth- They use this to eat.


Nail-These are found on their feet.

Plates - These are flat and spikey and run along their spine.

Legs-This dinosaur has 4 of these.

#### Label the dinosaur. Reading Task 3

Use the clues provided, to label the dinosaur. If you do not have a printer for this activity. You can point to the correct body part or copy a drawing on the dinosaur.



Where is the dinosaurs ...

Tail-This is long and thin.

Legs- The T- Rex only has 2 of these.

Nose-This is used to sniff out their prey.

Claws- These are sharp and are on their hands and feet.


Teeth- These are sharp and help the dinosaurs eat.

#### Miss Peel's Story time Reading Task 4

If you did not watch Miss Peels story yesterday, you can watch it today.

Follow the link below to watch Miss Peel

https://www.st-philips.lancs.sch.uk/uploads/543/files/ Word%20Book%20Day%202021/Miss%20Peel% 20storytime%201.mp4



#### Create a character...Reading Task 5

Can you create your favourite book character using a wooden spoon or a potato? You can use paint, felt tips or even paper to decorate them.

If you do not have a favourite character you could create your own character (a witch, a unicorn, an alien, the choice is yours)







#### <u>Just for fun-</u>

Dinosaurs are fascinating creates, they lived millions of years ago and are now extinct. We still find evidence of them in the ground today.

When living things are buried deep under ground for a long time they turn into fossils, this means they leave a pattern/impression in the rock. The pictures to the right are just two examples.





Why not create your own dinosaur fossil using pasta, straws or cotton buds.







#### Just for fun-

Why not make your own dinosaur out of paper plates, paper and tubes.

https://thejoysofboys.com/easy-dinosaur-craft-for-kids/





You could make some Dinosaur Biscuits.

Click on the link below for the recipe.

https://realfood.tesco.com/recipes/dinosaur-biscuits.html

If you do not have a dinosaur to press into your

biscuits you could also make your own fossils.

If you have a Netflix account, you could watch the adventures of Giganotosaurus. These

adventures are written by our author Jonny Duddle

www.netflix.com



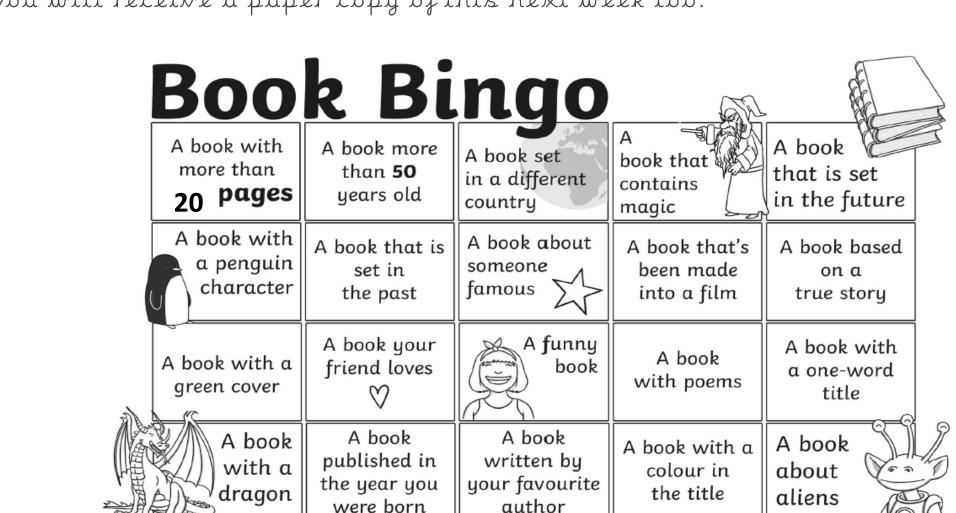
### <u>Just for fun-</u>



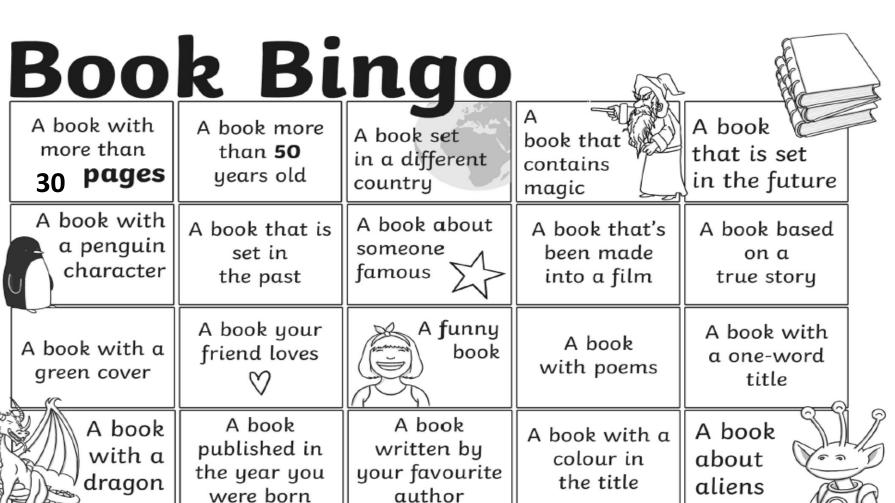
O.D. . . . .

#### Book Bingo-Reception

Throughout the spring there is a competition to see who can complete the most squares in our book Bingo. Have a go... could you be the winner? You will receive a paper copy of this next week too.



Book Bingo-Year | Throughout the spring there is a competition to see who can complete the most squares in our book Bingo. Have a go... could you be the winner? You will receive a paper copy of this next week



### Spellings

It's time to practice our spellings.

#### Reception

- I) to
- 2) the
- 3) I
- 4) her
- 5) me

#### <u>Year I</u>

- 1) Monday
- 2) Tuesday
- 3) Wednesday
- 4) Thursday
- 5) Friday
- 6) Saturday
- 7) Sunday



## <u>P.E</u>

Visit our 'PE at Home' page for your P.E challenge with Mr Ashworth



https://www.st-philips.lancs.sch.uk/page/pe-at-home/89749

Or try clicking on the images below for an alternative.



https://www.youtube.com/user/CosmicKidsYoga



https://www.youtube.com/user/ thebodycoach1



https://primarypeplanning.com/home-pe

# Worship

Visit our 'Worship at Home' page for our daily worship



https://www.st-philips.lancs.sch.uk/page/worship-at-home/89768